

Specifications for Decoration of coated Aluminium used for architectural Applications (QUALIDECO)

MASTER VERSION - V01

Applicable from 01.01.2025

Author: Specifications WG

Pascale Bellot

01

Document Code: QDC SPEC 2024

QQM Section: 7.2.6, 7.4.15, 7.8.2, 9.9.2

Date Approved: 22.11.2024

Approved by: Executive Committee

Version:

Valid from: 01.01.2025

No. Pages: 82





CONTENT

TERI	MINOLOGY	5
СНА	PTER 1	7
1.	INTRODUCTION	8
1.1. 1.2.	Scope and purpose of the SpecificationsBasic principles	
СНА	PTER 2	
2.	TEST METHODS AND REQUIREMENTS FOR DECORATIVE FINISHES	10
		_
2.1.	Gloss	
2.2. 2.3.	Coating thicknessResistance to humid atmospheres containing sulphur dioxide	
2.3. 2.4.	Accelerated weathering test	
2.5.	Natural weathering test	
2.6.	Intercoating adhesion test (for powder-on-powder technology only)	12
2.6.1	Dry adhesion	
2.6.2	Pressure cooker test (modified with cross-cut)	12
СНА	PTER 3	13
3.	LICENSING OF FILM AND POWDER SUPPLIERS (APPLIES TO SUBLIMATION	
	HNOLOGY ONLY)	11
	•	
3.1.	Licensing of film suppliers	14
	Work specifications for film suppliers (REQUIREMENTS)	14
	.1.1 Traceability	
	Granting a licence to a film supplier	
	2.1 Plant inspection	
	.2.2 Testing and approval for class 1 (decoration systems)	
3.1		
3.1	.2.4 Conformity assessment	
3.1	.2.5 FS-No. on film boxes	16
3.1.3	Renewing a film supplier's licence	16
	Approval of a new decoration system	
	Approval of new class 2 decorations	
	With drawal of a decoration system	
	Withdrawal of a class 2 decoration Withdrawal of a film supplier's licence	
	Film supplier's right of appeal	
	Licensing of powder suppliers	
3.2.1	Work specifications for powder suppliers (REQUIREMENTS)	23
	.1.1 Traceability	
_	.1.2 Laboratory and in-house control	
	Granting a licence to a powder supplier	
_	.2.1 Plant inspection	
_	.2.2 Testing and approval of organic coatings (DP- approval)	
3.2		
_	2.4 Testing and approval for class 2 (single decorations)	
	.2.5 Conformity assessment	
	Renewing a powder supplier's licence Approval of a new decoration system	
	Approval of a new decoration system	
	Withdrawal of a decoration system	
	•	





	Withdrawal of a class 2 decoration	
	Withdrawal of a powder supplier's licence Powder supplier's right of appeal	
	•	
CHA	PTER 4	32
4.	LICENSING OF DECORATORS FOR SUBLIMATION TECHNOLOGY	33
4.1.	Work specifications for decorators using sublimation technology (REQUIREMENTS)	
	Sublimation	33
	Laboratory	
	In-house control	
4.2.	Testing and samples required for granting a licence	35
4.2.1		
	Tests	
	Conformity assessment for granting a licence	
4.3. 4.3.1	Renewing a decorator's licence for sublimation technology	
_	Tests	
	Conformity assessment for renewing a licence	
4.4.	Testing and approval of class 1 decorations	
4.5.	Testing and approval of class 2 decorations	
4.6.	Banned decorations	
4.7.	Decorator's right of appeal	
4.8.	Withdrawal of a decorator's licence for sublimation technology	41
CHA	PTER 5	43
5.	APPROVALS FOR POWDER-ON-POWDER TECHNOLOGY	4.4
_		
5.1.	Basic principles	44
5.2.	Granting a P/P approval to a powder supplier	
5.2.1		
	Assessment of test resultsPublication of approvals	
5.3.	Renewing a P/P approval	
5.3.1		
5.3.2	Assessment of test results	45
5.4.	Banned P/P decorations	
5.5.	Powder supplier's right of appeal	
5.6.	Withdrawal of a P/P approval	
CHA	PTER 6	48
6.	LICENSING OF DECORATORS FOR POWDER-ON-POWDER TECHNOLOGY	40
•-		
6.1.	Work specifications for decorators using powder-on-powder technology (REQUIREMEN	
	Curing	
	LaboratoryIn-house control	
6.2.	Granting a QUALIDECO licence to a decorator for powder-on-powder technology	
6.2.1	Testing and samples required for granting a licence	
6.2.2	Tests	51
	Conformity assessment for granting a licence	
	Approval of class 2 decorations	52
6.3.	Renewing a decorator's QUALIDECO licence for powder-on-powder technology	
6.3.1	Inspection	
	Tests Conformity assessment for renewing a licence	
6.4.	Banned decorations	
6.5.	Decorator's right of appeal	
6.6.	Withdrawal of a decorator's licence for powder-on-powder technology	

Approved : 22.11.2024

Owner: QUALICOAT

Valid from : 01.01.2025

Version: 01

QDC Specifications Appendix QCT SPEC 2025 -MASTER VERSION with

New Logo





CHA	PTER 7	57
7.	LOGO	58
7.1. 7.2. 7.3. 7.4. 7.5. 7.6.	Register of Holders Use of the logo by Holders Withdrawal of licences Sanctions Amendments Notices	58 59 60
APP	ENDICES	61
APP	ENDIX I – EXAMPLE OF IN-HOUSE CONTROL CHECKLISTS FOR DECORATORS	62
1. 2.	Sublimation technologyPowder-on-powder technology	
	ENDIX II – USE OF SELF-TESTED CLASS 1 DECORATION LISTS BY POWDER AND PLIERS	
APP	ENDIX III – APPROVAL OF NEW TECHNOLOGIES	64
1. 2. 3.	Scope Description of new technology Granting an approval/licence	64
APP	ENDIX IV – APPROVAL OF OTHER EFFECT DECORATIONS	65
1. 2. 3. 4. 5.	Procedure for granting and renewing other effect decoration approvals for film suppliers Procedure for granting and renewing other effect decoration approvals for powder suppliers	ers .66 67 68
APP	ENDIX V-1 – OVERVIEW OF PRINCIPLES AND PROCEDURES	69
APP	ENDIX V-2 – OVERVIEW OF SAMPLING AND TESTS	73
APP	ENDIX VI – APPROVAL OF ORGANIC COATINGS FOR SUBLIMATION (DP-NO.)	77
1. 2. 2.1. 2.2. 2.3. 2.4. 2.5. 3. 3.1. 3.2. 3.3. 3.4.	Basic principles Granting of an approval Technical data sheet Basic colours Sampling and testing Assessment of test results Numbering of approvals Renewal of DP-approvals Sampling and testing Assessment of laboratory test results Assessment of the Florida test results Procedure regarding banned colours	77 78 78 78 78 79 79 79
4. 5. 5.1. 5.2. 5.3. 5.4.	Withdrawal of an approval Compulsory declaration of changes in formulation for organic coating materials Binder Pigments Extenders Additives	80 80 81 81
5.5. 6.	Appearance of the final organic coating Powder supplier's right of appeal	

Approved: 22.11.2024 Owner: QUALICOAT
Valid from: 01.01.2025 Owner: QUALICOAT
QDC Specifications Appendix QCT SPEC 2025 -MASTER VERSION with





TERMINOLOGY

CLASS 2 APPROVED DECORATION: decoration produced using an approved class 2 powder coating (DP-No.) and a film identified with specific reference codes from licensed powder (PS-No.) and film suppliers (FS-No.), tested by QUALICOAT (QUALIDECO) approved laboratory and forming the powder and/or film supplier's list of class 2 approved decorations.

COATING APPLICATOR: applicator of powder coating materials.

DECORATOR: applicator of decorations.

DECORATION or DECORATIVE FINISH: a single combination of a paper or plastic film with a powder coating (sublimation technology) or of a base coating with a top coating (powder-on-powder technology).

DECORATION CLASS: classification of decorative finishes according to weathering performance. Class 1 decorative finishes are approved after 1 year of exposure in Florida and class 2 decorative finishes after 3 years of exposure in Florida.

DECORATION SYSTEM (only for class 1): combination of four basic decorations from an approved powder coating (DP-No.) produced by a licensed powder supplier (PS-No.) with films produced by a licensed film supplier (FS-No.).

DECORATOR'S APPROVED DECORATIONS (only for class 1): Decorations created by a decorator within a decoration system, tested by a QUALICOAT (QUALIDECO) approved laboratory, and forming the decorator's list of approved decorations.

DP-APPROVAL: confirmation that a powder coating meets the requirements specified for sublimation according to Appendix VI of the Specifications for Decoration of coated Aluminium used for architectural Applications.

FILM SUPPLIER: supplier of paper or plastic film used for transferring decorations.

FS-LICENCE (film supplier): confirmation that a film supplier's facility operates in accordance with the Specifications for Decoration of coated Aluminium used for architectural Applications.

GLOSS CATEGORY: classification of gloss finishes into three different gloss levels (matt, semi-matt or semi-gloss, gloss).

LICENCE (decorator): confirmation that a decoration plant operates in accordance with the Specifications for Decoration of coated Aluminium used for architectural Applications for one specific technology.

NEW TECHNOLOGY: technology used to produce decorations other than sublimation or powder-on-powder.

OTHER EFFECTS: decorative finishes other than wood.

POWDER COATING CLASS: QUALICOAT classification of powder coatings according to weathering performance. Class 1 powder coatings are approved after 1 year of exposure in Florida and Class 2 powder coatings after 3 years of exposure in Florida.

POWDER SUPPLIER: supplier of powder coating material.

Approved: 22.11.2024 Owner: QUALICOAT Page 5|82

Valid from: 01.01.2025 QDC Specifications Appendix QCT SPEC 2025 -MASTER VERSION with



Appendix to the QUALICOAT Specifications (25th Edition) MASTER VERSION – V01

P/P-APPROVAL: confirmation that a combination of two QUALICOAT approved powder coatings meets the requirements specified for powder-on-powder according to chapter 5 of the Specifications for Decoration of coated Aluminium used for architectural Applications.

PS-LICENCE (powder supplier): confirmation that a powder supplier's facility operates in accordance with the Specifications for Decoration of coated Aluminium used for architectural Applications.

QUALICOAT (QUALIDECO) LICENCE: confirmation that a facility operates in accordance with the Specifications for Decoration of coated Aluminium used for architectural Applications.

SELF-TESTED DECORATIONS (only for class 1): decorations tested by powder and/or film suppliers (sublimation technology) within a decoration system in their own facilities and included in the self-tested decorations' list.¹⁾

WOOD EFFECTS: decorative finishes similar to wood

.

¹ See <u>Appendix II</u>

Approved: 22.11.2024 Owner: QUALICOAT Parallel from: 01.01.2025 Owner: QUALICOAT QDC Specifications Appendix QCT SPEC 2025 -MASTER VERSION with



Chapter 1

INTRODUCTION

Approved: 22.11.2024 Owner: QUALICOAT Page 7|82 Valid from: 01.01.2025 QDC Specifications Appendix QCT SPEC 2025 -MASTER VERSION with





1. INTRODUCTION

1.1. Scope and purpose of the Specifications

Various technologies can be used to produce decorative finishes on products, such as wood effect. The Specifications for Decoration of coated Aluminium used for architectural Applications cover technologies based on the transfer of images to coated substrates using the sublimation process or on powder-on-powder application using suitable techniques. Other technologies may be used only if they have been previously approved by QUALICOAT as specified in Appendix III of the following Specifications.

The QUALICOAT (QUALIDECO) Specifications do not include process tests because the technology is patented.

The aim of these Specifications is to establish minimum requirements that decoration plants, materials and decorated products shall meet and to ensure continuous quality control of products so that decorators and – in the case of sublimation technology – powder and film suppliers can be granted a QUALICOAT (QUALIDECO) licence for exterior architectural Applications.

1.2. Basic principles

- a) The company that performs the coating cycle shall hold the QUALICOAT quality label to ensure that the coating is applied under the best conditions and the company has the equipment for the tests.
- b) For <u>sublimation technology</u>, the film and powder suppliers shall be licensed in accordance with <u>Chapter 3</u> and the base powder coating shall be approved for sublimation use in accordance with Appendix VI.
- c) For <u>powder-on-powder technology</u>, the powder coating materials shall be approved by QUALICOAT and the P/P combination shall be approved in accordance with § 5.2.of the QUALICOAT (QUALIDECO) Specifications The base and top coatings shall be applied at the same production site.
- d) If a decoration plant uses different technologies, every technology shall be approved, and the licence shall identify the technology used by the decorator.
- e) The licensees shall attend training programmes organised regularly by the General Licensee or QUALICOAT.

Approved: 22.11.2024 Owner: QUALICOAT Page 8|82

Valid from : 01.01.2025 QDC Specifications Appendix QCT SPEC 2025 -MASTER VERSION with





Chapter 2

TEST METHODS AND REQUIREMENTS FOR DECORATIVE FINISHES

Approved : 22.11.2024 Owner: QUALICOAT Page 9|82

Valid from: 01.01.2025 QDC Specifications Appendix QCT SPEC 2025 -MASTER VERSION with New Logo



2. **TEST METHODS AND REQUIREMENTS FOR DECORATIVE FINISHES**

The test methods described below are used to test decorative finishes. They are based on international standards, where they exist.

The requirements are specified on the basis of practical experience and/or testing programmes organised by QUALICOAT.

2.1. Gloss

ISO 2813 – using incident light at 60° to the normal

REQUIREMENTS:

Gloss category	Gloss range	Acceptable variation*
1 (matt)	0 – 30	+/- 5 units
2 (semi-matt or semi-gloss)	31 -70	+/- 7 units
3 (gloss)	71 -100	+/- 10 units

^{(*} permissible variation from the nominal value specified by the coating supplier)

2.2. **Coating thickness**

EN ISO 2360

The thickness of the organic coating on each part to be tested shall be measured on the significant surface at not less than five measuring areas (appr.1 cm²).

REQUIREMENTS:

None of the measured values may be less than 80% of the specified minimum value (60 µm), otherwise the thickness test as a whole shall be considered unsatisfactory.

2.3. Resistance to humid atmospheres containing sulphur dioxide

EN ISO 22479 (0.2 | SO₂ - 24 cycles)

A cross-cut incision with a width of 1 mm shall be made to cut the organic coating down to the metal.

REQUIREMENTS:

No infiltration exceeding 1 mm on both sides of the scratch, and no colour change² or blistering in excess of 2 (S2) in accordance with ISO 4628-2.

Approved: 22.11.2024 Owner: QUALICOAT QDC Specifications Appendix QCT SPEC 2025 -MASTER VERSION with Valid from: 01.01.2025

New Logo

² If there is any colour change, the samples shall be heated at 105°C for 30 minutes and a new assessment of the colour change shall be made.

2.4. Accelerated weathering test

ISO 16474-2 Method A (daylight filters) - Cycle 1 (102 min. dry/18 min. wet)

Testing time:

CLASS 1	CLASS 2
1000 hours	2000 hours, with gloss and colour change measured every 500 hours.

After exposure, the test panels shall be rinsed with demineralised water and checked for:

Gloss variation: ISO 2813 - 60° angle of incidence

Colour change: Δ E CIELAB using the formula in ISO 11664-4, measurement including specular reflection.

Visual assessment: grey scale in accordance with ISO 105-A02

Three colour measurements shall be made on the test panels before and after the accelerated weathering test.

REQUIREMENTS:

Gloss retention³

CLASS 1	CLASS 2	
After 1000 hours: 50% residual gloss for all categories	After 2000 hours: 50% residual gloss for category 1 70% residual gloss for categories 2 and 3	

Colour change:

Visual assessment with a minimum acceptable value of 4 on the grey scale

2.5. Natural weathering test

Exposure in Florida according to ISO 2810

The test should start in April.

Class 1 finished products

Samples shall be exposed facing 5° south for 1 year.

4 test panels per colour shade are required (3 for weathering and 1 reference panel)

Class 2 finished products

Samples shall be exposed facing 5° south for 3 years with an annual evaluation.

10 test panels per colour shade are required (3 per year for weathering and 1 reference panel).

3

Gloss retention = gloss value measured after testing initial gloss value X 100

Approved: 22.11.2024 Owner: QUALICOAT Page 11|82 Valid from: 01.01.2025 QDC Specifications Appendix QCT SPEC 2025 -MASTER VERSION with



MASTER VERSION - V01

REQUIREMENTS:

a) Gloss

The gloss retention shall be at least 50% for <u>class 1</u> finished products.

The following values apply to class 2 finished products:

After 1 year in Florida : at least 75%
After 2 years in Florida : at least 60%
After 3 years in Florida : at least 50%

b) Colour change:

Visual assessment with a minimum acceptable value of 4 on the grey scale (ISO 105-A02)

In case of unsatisfactory result, an additional visual assessment shall be carried out by the QDC Florida WG in all gloss categories (including structured appearances).

The decision of the QDC Florida WG after visual assessment is non-reversible.

2.6. Intercoating adhesion test (for powder-on-powder technology only)

The method for testing intercoating adhesion consists of two tests:

2.6.1 Dry adhesion

ISO 2409

The adhesive tape is prescribed by the standard. The spacing of the cuts shall be 1 mm for organic coating thicknesses of up to 60 μ m, 2 mm for thicknesses between 60 μ m and 120 μ m, and 3 mm for thicknesses over 120 μ m.

REQUIREMENTS: The result shall be 0.

2.6.2 Pressure cooker test (modified with cross-cut)

Add demineralised water (max.10 μ S at 20°C) to a pressure cooker with an internal diameter of about 200 mm to a depth of 25 mm and place a 50 mm test panel in it.

Place the lid in position and heat the pressure cooker until steam escapes from the valve. The weighted needle valve shall be adjusted to produce an internal pressure of 100 ± 10 kPA (1 bar). Continue heating for 1 hour, timing from the moment when steam first escapes from the valve. Cool the pressure cooker, remove the sample and allow it to cool down to room temperature.

The cross-hatch shall be made after one hour but within two hours. Apply an adhesive tape to the surface, ensuring that no air is trapped. After one minute, remove the tape at an angle of 45° with a sharp even pull.

REQUIREMENTS: The result shall be 0.

Approved: 22.11.2024 Owner: QUALICOAT Page 12|82

Valid from : 01.01.2025 QDC Specifications Appendix QCT SPEC 2025 -MASTER VERSION with



Chapter 3

LICENSING OF FILM AND POWDER SUPPLIERS

(APPLIES TO SUBLIMATION TECHNOLOGY ONLY)

Approved : 22.11.2024 Owner: QUALICOAT Page 13|82 Valid from : 01.01.2025 QDC Specifications Appendix QCT SPEC 2025 -MASTER VERSION with

Version : 01

New Logo





3. LICENSING OF FILM AND POWDER SUPPLIERS (APPLIES TO SUBLIMATION TECHNOLOGY ONLY)

The grant of a licence to suppliers implies that film suppliers shall only use approved coating materials from licensed powder suppliers and that powder suppliers shall only use approved films from licensed film suppliers.

3.1. Licensing of film suppliers

3.1.1 Work specifications for film suppliers (REQUIREMENTS)

3.1.1.1 **Traceability**

The film supplier shall have a procedure for monitoring and documenting all manufacturing steps in order to ensure traceability in the production chain. The results of these measures shall be entered in some record (register) readily accessible to the inspector.

3.1.1.2 Laboratory and in-house control

In this context, the finished product is understood to be the film used for sublimation.

The film shall be tested after being applied to panels coated with an approved organic coating material (DP-approval⁴).

The film supplier shall have laboratory facilities that are separate from the production facilities. This laboratory shall have all the apparatus and chemicals necessary for testing the manufacturing process and finished products.

It shall at least be equipped with the following apparatus and reference material:

- a specular glossmeter
- an instrument for measuring coating thickness
- a recorder for curing temperature and time with four different measuring points
- apparatus for testing accelerated weathering resistance and for measuring colour change and gloss retention
- an application booth
- transfer equipment
- a grey scale reference (ISO 105-A02).

Each piece of apparatus shall have a data sheet showing the apparatus identification number and calibration checks.

The film supplier shall use the following procedure to monitor its manufacturing process and test its finished products:

A sample of each roll (every 1000 metres) shall be printed on the coated surface to check the visual appearance. The results shall be recorded and at least two samples, taken from the

Approved : 22.11.2024 Valid from : 01.01.2025

Owner: QUALICOAT

Page 14|82

⁴ Appendix VI – Approval of organic coatings for sublimation



MASTER VERSION - V01

beginning and end of each roll, shall be stored.

- The film supplier shall provide the decorator with a system data sheet for the decoration approved for exterior applications (in particular indicating the minimum sublimation temperature and the reference to the film and powder codes). A copy shall be available to the inspector during his visit.
- The film supplier shall test every single new decoration in its laboratory and shall include every satisfactory decoration in a list of self-tested decorations which shall be shown to the inspector upon request.

3.1.2 Granting a licence to a film supplier⁵

The film supplier shall submit to the General Licensee (or QUALICOAT in countries where there is no GL) a written application for inspection and testing, according to the official form available on the QUALICOAT website⁶.

A licence shall be granted subject to the following conditions:

3.1.2.1 **Plant inspection**

An inspection of the film supplier's facility shall be carried out to check that the laboratory is equipped with the minimum apparatus and that its in-house control meets the requirements specified in § 3.1.1.2.

3.1.2.2 Testing and approval for class 1 (decoration systems)

- a) Following the acceptance of the film supplier's application, the laboratory responsible for testing shall ask the film supplier to send a roll of film for the following four basic decorations:
 - WALNUT and OAK to be applied on a brown base
 - PINE and OAK to be applied on a beige base
- b) Samples of film shall be taken from that part of the roll where the pattern and printing marks appear.
- c) The laboratory shall apply the approved powder coating (DP-approval according to Appendix VI) and the film and perform the following tests:
 - Accelerated weathering test (see § 2.4.)
 - Resistance to humid atmospheres containing sulphur dioxide (see § 2.3.)
- d) If the laboratory test results are satisfactory, the decoration system(s) tested shall be approved and a natural weathering test shall be carried out in Florida (see § 2.5.).

3.1.2.3 Testing and approval for class 2 (single decorations)

a) Following the acceptance of the film supplier's application, the laboratory responsible for testing shall ask the powder supplier(s) to send a sampling of organic coating material from a DP-approval class 2 for the two basic class 2 decorations clearly identified by the film supplier in the application form.

Approved : 22.11.2024 Owner: QUALICOAT QDC Specifications Appendix QCT SPEC 2025 -MASTER VERSION with

⁵ See flow chart No. 1 at the end of section 3.1

⁶ https://www.qualicoat.net/main/about-us/assured-quality/how-to-apply.html



MASTER VERSION - V01

- b) The laboratory shall apply the powder coating and the film and perform the following tests:
 - Accelerated weathering test (see § 2.4.)
 - Resistance to humid atmospheres containing sulphur dioxide (see § 2.3.)
- c) If the laboratory test results are satisfactory for both decorations, these class 2 basic decorations shall be approved, and a natural weathering test shall be carried out in Florida (see § 2.5).

3.1.2.4 Conformity assessment

The licence shall be granted if the inspection and at least one decoration system (class 1) or both class 2 basic decorations are satisfactory.

TABLE 1: PROCEDURE FOR GRANTING A LICENCE TO A FILM SUPPLIER

INSPECTION RESULT	ACTIONS			
SATISFACTORY	▶ LABORATORY TESTS for the approval of a decoration system (class 1) or of two basic class 2 decorations	TEST RESULTS SATISFACTORY TEST RESULTS UNSATISFACTORY	FS-LICENCE GRANTED for the tested decoration system(s) (class 1) or for the tested basic class 2 decorations FS-LICENCE NOT GRANTED (a)	FLORIDA TEST
UNSATISFACTORY	FS-LICENCE NOT GRANTED (a)			

FLORIDA TEST RESULTS	FINAL ASSESSMENT
ALL DECORATIONS SATISFACTORY	FS-LICENCE CONFIRMED — DECORATION SYSTEM APPROVAL CONFIRMED
ONE OR MORE BASIC CLASS 1 DECORATION(S) UNSATISFACTORY	FS-LICENCE CONFIRMED – DECORATION SYSTEM WITHDRAWN (b)
ONE OR TWO CLASS 2 BASIC DECORATIONS UNSATISFACTORY	FS-LICENCE WITHDRAWN FOR THE BASIC CLASS 2 DECORATIONS (c)

a) A new application may be made only when the company has given notification that it has rectified the deficiencies recorded.

3.1.2.5 FS-No. on film boxes

The film suppliers shall indicate their FS-No. on all boxes of products intended for the decoration of aluminium for exterior architecture.

3.1.3 Renewing a film supplier's licence⁷

After a film supplier has been granted a licence to use the quality label, its plant shall be inspected every three years.

The routine inspection shall include the following aspects:

- a) LABORATORY EQUIPMENT in accordance with § 3.1.1.2
- b) **DECORATED SAMPLES** tested during in-house control

⁷ See flow chart No. 2 at the end of section 3.1

Approved: 22.11.2024 Owner: QUALICOAT Page 16|82

b) If the film supplier has only one decoration system approved, the FS-licence itself shall be cancelled.

If the film supplier has not any decoration system approved and no other class 2 decoration approved, the FS-LICENCE itself shall be cancelled.



MASTER VERSION - V01

c) IN-HOUSE CONTROL AND REGISTERS

d) SAMPLING

- **CLASS 1:** Two different decorations from the list of the film supplier's self-tested decorations⁸ shall be selected by the inspector for testing in accordance with § 3.1.2.2 c) and d).¶
- CLASS 2: Two decorations selected from the list of the film supplier's approved class 2 decorations and tested in accordance with § 3.1.2.3 b) and c)

In years without a plant inspection, the testing laboratory shall perform the tests on samples of two decorations selected from the film supplier's list of self-tested decorations in accordance with 3.1.2.2 c) and d) and/or from the list of the supplier's approved class 2 decorations in accordance with 3.1.2.3 b) and c).

TABLE 2: PROCEDURE FOR RENEWING A FILM SUPPLIER'S QUALIDECO LICENCE

_	INSPECTION RESULT	ACTIONS			
CTIO	SATISFACTORY	► LABORATORY TESTS			
INSPECTION	UNSATISFACTORY	▶ REPEAT INSPECTION	REPETITION OF	SATISFACTORY	► LABORATORY TESTS
_	UNSATISFACTORT	P REPEAT INSPECTION	INSPECTION	UNSATISFACTORY	FS-LICENCE WITHDRAWN
	LABORATORY TEST RESULTS	ACTIONS			
	BOTH DECORATIONS SATISFACTORY	FS-LICENCE RENEWED ▶ FLORIDA TEST			
STS	1 DECORATION	REPEAT LABORATORY TESTS REPETITION OF	SATISFACTORY	► FLORIDA TEST	
LABORATORY TESTS	UNSATISFACTORY	ON THE DECORATION THAT FAILED (a)	LABORATORY TESTS	UNSATISFACTORY	DECORATION BANNED (b)
3ORAT				BOTH DECORATIONS SATISFACTORY) ELODIDA TEST
Š	BOTH		REPETITION OF	1 DECORATION	► FLORIDA TEST
	DECORATIONS	▶ REPEAT LABORATORY TESTS	LABORATORY	SATISFACTORY	
	UNSATISFACTORY	ON BOTH DECORATIONS (a)	TESTS	1 DECORATION UNSATISFACTORY	1 DECORATION BANNED (b)
			BOTH DECORATIONS UNSATISFACTORY	► REPEAT INSPECTION	

Version

Approved : 22.11.2024 Valid from : 01.01.2025

Owner: QUALICOAT

Page 17|82

⁸ See <u>Appendix II</u>



MASTER VERSION - V01

FLORIDATEST	FLORIDA TEST RESULTS	FINAL ASSESSMENT	
	BOTH DECORATIONS SATISFACTORY	FS-LICENCE RENEWED — DECORATION SYSTEM APPROVAL RENEWED BOTH DECORATIONS APPROVED	
	1 DECORATION SATISFACTORY	FS-LICENCE RENEWED – DECORATION SYSTEM APPROVAL RENEWED SATISFACTORY DECORATION APPROVED	
	1 DECORATION UNSATISFACTORY	FS-LICENCE RENEWED – DECORATION SYSTEM APPROVAL RENEWED 1 DECORATION BANNED (b)	
	BOTH DECORATIONS UNSATISFACTORY	FS-LICENCE RENEWED – DECORATION SYSTEM APPROVAL RENEWED 2 DECORATIONS BANNED (b)	

- a) After receiving notification of the unsatisfactory results, the supplier shall submit a new film sample, with the same reference code as the material used for preparing the unsatisfactory decoration(s). The laboratory shall then use this sample to prepare new decorated samples for repeating the tests.
- b) Every banned decoration shall be recorded in a list of banned decorations appended to the film supplier's certificate. The film supplier shall have banned decorations tested again as soon as possible after receiving notification. Banned decorations subject to repeat testing shall be considered suspended.

Approved : 22.11.2024 Owner: QUALICOAT Page 18|82

Valid from: 01.01.2025 QDC Specifications Appendix QCT SPEC 2025 -MASTER VERSION with



MASTER VERSION - V01

3.1.4 Approval of a new decoration system

After a film supplier has been granted a FS-licence, new decoration systems shall be tested and approved following § 3.1.2.2.

3.1.5 Approval of new class 2 decorations

After a film supplier has been granted a licence to use the quality label, class 2 decorations shall be approved subject to the following conditions:

- a) The film supplier shall submit to the laboratory responsible for testing a written application identifying the decoration(s) to be tested (reference codes of both the base coating and the film). The powder supplier shall be notified of this written application.
- b) All data pertaining to the named decoration (designation), decoration reference code, approval number and reference code for powder coating, and technical data sheets for the film and powder coating shall be available to allow correct application of the powder and film.
- c) The laboratory shall perform the tests prescribed in § 3.1.2.3.
- d) An approval shall be granted for every single decoration if all the laboratory tests are satisfactory. A list of approved class 2 decorations shall be appended to the film supplier's certificate.
- e) If one or more tests are unsatisfactory, the laboratory shall inform both the film supplier and the powder supplier of the unsatisfactory results.
- f) The approval shall be confirmed if the result of the natural weathering test (Florida exposure) is satisfactory.

3.1.6 Withdrawal of a decoration system

The approval of a decoration system (base coating + film) shall be withdrawn if

- one or more basic decorations do not meet the requirements after the Florida test
- the DP- approval related to the decoration system approval is cancelled.
- as soon as four decorations are banned.

3.1.7 Withdrawal of a class 2 decoration

Every decoration that does not meet the requirements after two consecutive unsatisfactory laboratory test results or after the natural weathering test shall have its approval withdrawn and shall be included in a list published on the QUALICOAT website along with the film supplier's certificate.

3.1.8 Withdrawal of a film supplier's licence

A film supplier's licence shall be cancelled if two consecutive inspections are unsatisfactory.

A film supplier's licence covering only one decoration system (class 1) shall be cancelled if the approval of this decoration system is withdrawn as per § 3.1.6.

A film supplier's licence covering only two class 2 decorations shall be cancelled, if the approval of these two class 2 decorations has to be withdrawn as per § 3.1.7.

Approved: 22.11.2024 Owner: QUALICOAT Page 19|82

Valid from: 01.01.2025 QDC Specifications Appendix QCT SPEC 2025 -MASTER VERSION with



MASTER VERSION - V01

Procedure for reactivating a licence after cancellation of a decoration system approval

If the film supplier wishes to reapply for a licence, an inspection of the plant shall be carried out within one month after the date of withdrawal, and the inspection report shall be submitted to the GL and the Certification Body.

- If this inspection is unsatisfactory, the licence number shall be indefinitely cancelled.*
- If the inspection is satisfactory, the supplier shall submit the basic decorations for approval of a new decoration system.
 - If the results of the laboratory tests on one or more basic decorations are unsatisfactory, the licence number shall be indefinitely cancelled.*
 - If the laboratory test results are satisfactory, the licence shall be reactivated with the same licence number.

TABLE 2b : PROCEDURE FOR REACTIVATING A LICENCE AFTER CANCELLATION OF A DECORATION SYSTEM APPROVAL

REPEAT INSPECTION RESULT	ACTIONS			
SATISFACTORY	LABORATORY TESTS for approval of a	TESTS RESULTS SATISFACTORY	LICENCE RE- ACTIVATED (WITH THE SAME LICENCE NO.)	► FLORIDA TEST
new decoration system	TEST RESULTS UNSATISFACTORY	FS No. CANCELLED *		
UNSATISFACTORY	FS No. CANCELLED			

3.1.9 Film supplier's right of appeal

The film supplier shall receive a copy of each test and inspection report. If the results do not meet the requirements, full details and reasons shall be given.

The film supplier shall be entitled to appeal to the General Licensee, or to QUALICOAT in countries where there is no General Licensee, within 10 working days after receiving notification of the Florida test results from the GL or from QUALICOAT in countries where there is no General Licensee.

Approved: 22.11.2024 Owner: QUALICOAT Page 20|82

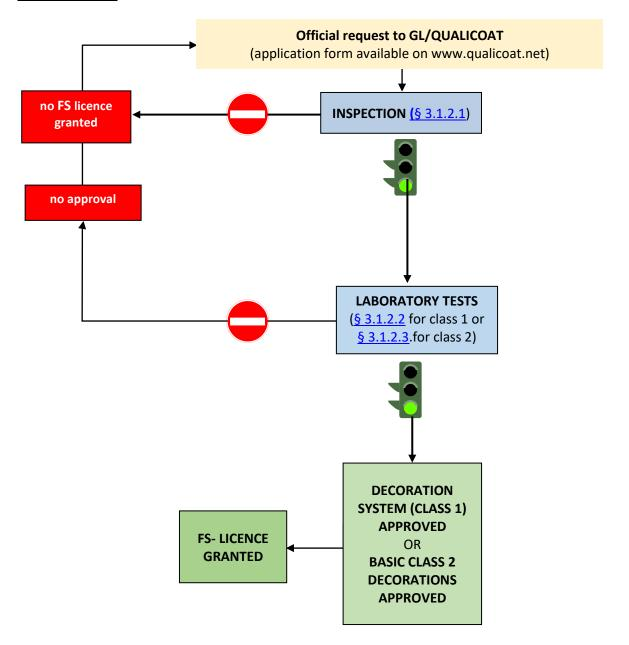
Valid from: 01.01.2025 QDC Spec Version: 01 New Logo

^{*} If the film supplier applies for a licence again, a <u>new licence number</u> shall be granted after satisfactory inspection and laboratory tests results.



Page 21|82

Flow chart No. 1- GRANTING OF A LICENCE TO A FILM SUPPLIER



Approved : 22.11.2024 Owner: QUALICOAT

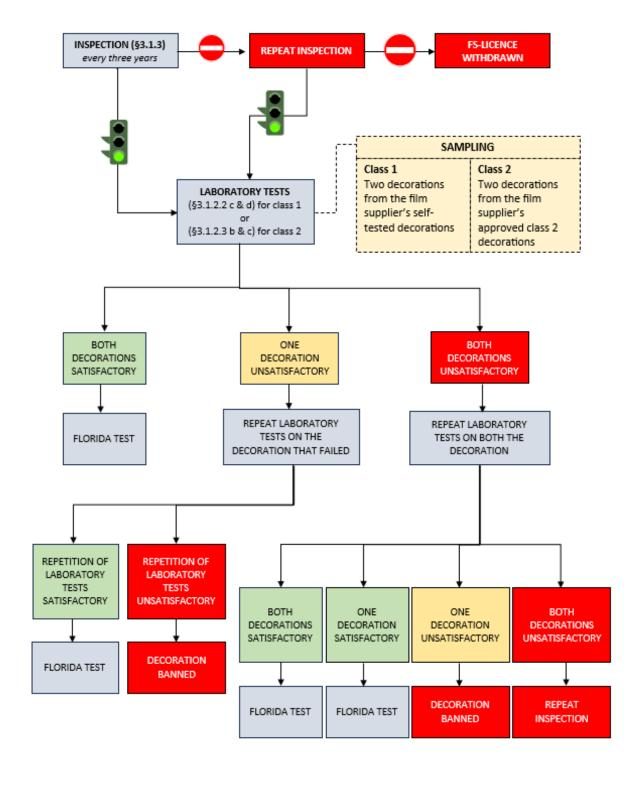
New Logo

Valid from : 01.01.2025 Version : 01

QDC Specifications Appendix QCT SPEC 2025 -MASTER VERSION with



Flow chart No. 2- - RENEWAL OF A LICENCE TO A FILM SUPPLIER



Approved : 22.11.2024 Valid from : 01.01.2025

Version: 01

Owner: QUALICOAT

QDC Specifications Appendix QCT SPEC 2025 -MASTER VERSION with

New Logo



MASTER VERSION - V01

3.2. Licensing of powder suppliers

The procedure for granting and renewing approvals to organic coatings for the use in the sublimation technology is described in Appendix VI.

3.2.1 Work specifications for powder suppliers (REQUIREMENTS)

3.2.1.1 **Traceability**

The powder supplier shall have a procedure for monitoring and documenting all manufacturing steps in order to ensure traceability in the production chain. The results of these measures shall be entered in some record (register) readily accessible to the inspector.

3.2.1.2 Laboratory and in-house control

The powder supplier shall have laboratory facilities that are separate from the production facilities. This laboratory shall have all the apparatus and chemicals necessary for testing the manufacturing process and decorated products.

It shall at least be equipped with the following apparatus and reference material:

- a specular glossmeter
- **♦** an instrument for measuring coating thickness
- apparatus for the mechanical tests ٠
- a recorder for stoving temperature and time with four different measuring points
- apparatus for testing accelerated weathering resistance and for measuring colour change and gloss retention
- an application booth
- transfer equipment
- a grey scale reference (ISO 105-A02)

Each piece of apparatus shall have a data sheet showing the apparatus identification number and calibration checks.

The powder supplier shall use the following procedure to monitor its manufacturing process and test its coated and decorated products:

- Each production lot shall be tested at least once, and a coated panel shall be prepared to check the visual appearance (gloss and colour) and mechanical properties every 100 to 300 kg depending on the lot size. The results shall be recorded in a register.
- In its laboratory, the powder supplier shall carry out an accelerated weathering test at least once a year on eight different approved decorations. The record of the results obtained shall be shown to the inspector.
- The powder supplier shall provide the decorator with a system data sheet for the decoration approved for exterior applications (in particular indicating minimum and maximum curing temperatures and times and the reference to the film and powder codes). A copy shall be available to the inspector during his visit.
- The powder supplier shall test every single new decoration in its laboratory and shall include every satisfactory decoration in a list of self-tested decorations which shall be shown to the inspector upon request.

Approved : 22.11.2024 Owner: QUALICOAT Page 23|82

Valid from : 01.01.2025 QDC Specifications Appendix QCT SPEC 2025 -MASTER VERSION with New Logo

Version : 01



MASTER VERSION - V01

3.2.2 Granting a licence to a powder supplier9

The powder supplier shall submit to the General Licensee (or QUALICOAT in countries where there is no GL) a written application for inspection and testing, according to the official form available on the QUALICOAT website¹⁰.

A licence shall be granted subject to the following conditions:

3.2.2.1 Plant inspection

An inspection of the powder supplier's facility shall be carried out to check that its in-house control meets the requirements specified in § 3.2.1.2.

3.2.2.2 Testing and approval of organic coatings (DP- approval)

The testing and approval for organic coating(s) shall be done according to Appendix VI.

3.2.2.3 Testing and approval for class 1 (decoration systems)

Following the acceptance of the powder supplier's application, the laboratory responsible for testing shall ask the film supplier(s) to send a roll of film) for the following four basic class 1 decorations:

- WALNUT and OAK to be applied on a brown base
- PINE and OAK to be applied on a beige base.
- a) Samples of film shall be taken from that part of the roll where the pattern and printing marks
- b) The laboratory shall apply the powder coating and the film and perform the following tests:
 - Accelerated weathering test (see § 2.4.)
 - Resistance to humid atmospheres containing sulphur dioxide (see § 2.3.)
- c) If the laboratory test results are satisfactory, the decoration system(s) tested shall be approved and a natural weathering test shall be carried out in Florida (see § 2.5.).

3.2.2.4 Testing and approval for class 2 (single decorations)

- a) Following the acceptance of the powder supplier's application, the laboratory responsible for testing shall ask the film supplier(s) to send a roll of film for the two basic class 2 decorations clearly identified by the powder suppliers in the application form.
- b) The laboratory shall apply the powder coating and the film and perform the following tests:
 - Accelerated weathering test (see § 2.4.)
 - Resistance to humid atmospheres containing sulphur dioxide (see § 2.3.)
- c) If the laboratory test results are satisfactory for both decorations, these class 2 basic decorations shall be approved, and a natural weathering test shall be carried out in Florida (see § 2.5.).

Approved : 22.11.2024 Owner: QUALICOAT QDC Specifications Appendix QCT SPEC 2025 -MASTER VERSION with

⁹ See flow chart No. 3 at the end of § 3.2

¹⁰ https://www.qualicoat.net/main/about-us/assured-quality/how-to-apply.html



MASTER VERSION - V01

3.2.2.5 **Conformity assessment**

The licence shall be granted if the inspection and at least one decoration system (class 1) or both class 2 basic decorations are satisfactory.

TABLE 3: PROCEDURE FOR GRANTING A LICENCE TO A POWDER SUPPLIER

	SPECTION RESULT	ACTIONS			
SAT	ISFACTORY	► LABORATORY TESTS for the DP-approval and for the approval of a decoration system (class 1)	TEST RESULTS SATISFACTORY	PS-LICENCE GRANTED for the tested decoration system(s) (class 1) or for the tested basic class 2 decorations	► FLORIDA TEST
	or of two basic class 2 decorations	TEST RESULTS UNSATISFACTORY	PS-LICENCE NOT GRANTED ^(a)		
UNSA	ATISFACTORY	PS-LICENCE NOT GRANTED ^(a)			-

FLORIDA TEST RESULTS	FINAL ASSESSMENT
ALL DECORATIONS SATISFACTORY	PS-LICENCE CONFIRMED — DECORATION SYSTEM APPROVAL CONFIRMED
1 OR MORE BASIC CLASS 1 DECORATION(S) UNSATISFACTORY	PS-LICENCE CONFIRMED — DECORATION SYSTEM APPROVAL WITHDRAWN (b)
1 OR 2 CLASS 2 BASIC DECORATIONS UNSATISFACTORY	PS-LICENCE WITHDRAWN FOR THE BASIC CLASS 2 DECOCRATIONS (c)

⁽¹⁾ A new application may be made only when the company has given notification that it has rectified the deficiencies recorded.

3.2.3 Renewing a powder supplier's licence¹¹

After a powder supplier has been granted a licence to use the quality label, its plant shall be inspected every three years.

The routine inspection shall include the following aspects:

- a) LABORATORY EQUIPMENT in accordance with § 3.2.1.2
- b) **DECORATED SAMPLES** tested during in-house control
- c) IN-HOUSE CONTROL AND REGISTERS
- d) **SAMPLING**
- CLASS 1: Two different decorations from the list of self-tested decorations¹² shall be selected by the inspector for testing.in accordance with § 3.2.2.3 b) and c).
- CLASS 2: Two decorations selected from the list of the supplier's approved class 2 decorations shall be tested in accordance with § 3.2.2.4 b) and c).

Approved : 22.11.2024

Owner: QUALICOAT

Page 25|82

Valid from : 01.01.2025

⁽²⁾ If the powder supplier has only one decoration system approved, the PS-licence itself shall be cancelled.

⁽³⁾ If the powder supplier has not any decoration system approved and no other class 2 decoration approved, the PS-licence itself shall be cancelled.

¹¹ See flow chart No.4 at the end of section 3.2

¹² See Appendix II



MASTER VERSION - V01

In years without a plant inspection, the testing laboratory shall perform the tests on samples of two decorations selected from the supplier's list of self-tested decorations in accordance with 3.2.2.3 b) and c) and/or from the list of the supplier's approved class 2 decorations in accordance with 3.2.2.4 b) and c).

TABLE 4: PROCEDURE FOR RENEWING A POWDER SUPPLIER'S LICENCE

7	INSPECTION RESULT	ACTIONS			
CTION	SATISFACTORY LABORATORY TESTS				
INSPE	LINGATISEACTORY	► REPEAT INSPECTION	REPETITION	SATISFACTORY	► LABORATORY TESTS
=	UNSATISFACTORY		OF INSPECTION	UNSATISFACTORY	LICENCE WITHDRAWN

	LABORATORY TEST RESULTS	ACTIONS			
	BOTH DECORATIONS SATISFACTORY	LICENCE RENEWED FLORIDA TEST			
TESTS	1 DECORATION	▶ REPEAT LABORATORY TESTS	► REPEAT LABORATORY TESTS REPETITION OF	SATISFACTORY	► FLORIDA TEST
LABORATORY TE	UNSATISEACTORY ON THE DECORATION THAT LABORAT	LABORATORY TESTS	UNSATISFACTORY	DECORATION BANNED (b)	
	DECORATIONS	► REPEAT LABORATORY TESTS ON BOTH DECORATIONS (a)	REPETITION OF LABORATORY TESTS	BOTH DECORATIONS SATISFACTORY	▶ FLORIDA TEST
				1 DECORATION SATISFACTORY	7 120111071 1201
				1 DECORATION UNSATISFACTORY	1 DECORATION BANNED (b)
				BOTH DECORATIONS UNSATISFACTORY	► REPEAT INSPECTION

	FLORIDA TEST RESULTS	FINAL ASSESSMENT
, TEST	BOTH DECORATIONS SATISFACTORY	LICENCE RENEWED – DECORATION SYSTEM APPROVAL RENEWED BOTH DECORATIONS APPROVED
FLORIDA	1 DECORATION SATISFACTORY	LICENCE RENEWED – DECORATION SYSTEM APPROVAL RENEWED SATISFACTORY DECORATION APPROVED
료	1 DECORATION UNSATISFACTORY	LICENCE RENEWED – DECORATION SYSTEM APPROVAL RENEWED 1 DECORATION BANNED (b)
	BOTH DECORATIONS UNSATISFACTORY	LICENCE RENEWED – DECORATION SYSTEM APPROVAL RENEWED 2 DECORATIONS BANNED (b)

a) After receiving notification of the unsatisfactory results, the supplier shall submit a new powder sample, with the same reference code as the material used for preparing the unsatisfactory decoration(s). The laboratory shall then use this sample to prepare new decorated samples for repeating the tests.

3.2.4 Approval of a new decoration system¹³

After a powder supplier has been granted a PS-licence, new decoration systems shall be approved as following:

- § 3.2.2.3 for existing DP-approval with a new film supplier
- §§ 3.2.2.2 and 3.2.2.3 for new organic coating (without DP-No.)

3.2.5 Approval of new class 2 decorations

¹³ See flow chart No. 5 at the end of section 3.2.

Approved : 22.11.2024 Owner: QUALICOAT Page 26|82

b) Every banned decoration shall be recorded in a list of banned decorations appended to the powder supplier's certificate. The powder supplier shall have banned decorations tested again as soon as possible after receiving notification. Banned decorations subject to repeat testing shall be considered suspended.



MASTER VERSION - V01

After a powder supplier has been granted a PS-licence, class 2 decorations shall be approved subject to the following conditions:

- a) The powder supplier shall submit to a laboratory approved by QUALICOAT for QUALIDECO testing a written application identifying the decoration(s) to be tested (reference codes of both the film and the base coating). The film supplier shall be notified of this written application.
- b) All data pertaining to the named decoration shall be available to allow correct application of the powder and film:
 - Designation
 - Decoration reference code
 - DP-approval for class 2 and reference code of the powder coating
 - Film reference code
 - Technical data sheets for the film and powder coating
- c) The laboratory shall perform the tests prescribed in <u>3.2.2.4</u>.

An approval shall be granted for every single decoration if all the laboratory tests are satisfactory. A list of approved class 2 decorations shall be appended to the powder supplier's certificate.

If one or more tests are unsatisfactory, the laboratory shall inform both the powder supplier and the film supplier of the unsatisfactory results.

The approval shall be confirmed if the result of the natural weathering test (Florida exposure) is satisfactory.

3.2.6 Withdrawal of a decoration system

The approval of a decoration system (base coating + film) shall be withdrawn in the following cases:

- a) If one or more basic decoration(s) do not meet the requirements after the Florida test.
- b) If the DP-No. related to the decoration system approval is cancelled.
- c) As soon as four decorations are banned.

3.2.7 Withdrawal of a class 2 decoration

Every decoration that does not meet the requirements after two consecutive unsatisfactory laboratory test results or after the natural weathering test shall have its approval withdrawn and shall be included in a list published on the QUALICOAT website along with the powder supplier's certificate.

3.2.8 Withdrawal of a powder supplier's licence

A powder supplier's licence shall be cancelled if two consecutive inspections are unsatisfactory.

A powder supplier's licence covering only one decoration system (class 1) shall be cancelled if the approval of this decoration system is withdrawn as per § 3.2.6.

Approved: 22.11.2024 Owner: QUALICOAT Page 27|82

Valid from: 01.01.2025 QDC Specifications Appendix QCT SPEC 2025 -MASTER VERSION with



MASTER VERSION - V01

A powder supplier's licence covering only two class 2 decorations and no decoration system shall be cancelled if the approval of these class 2 decorations has to be withdrawn as stipulated in \S 3.2.7.

Procedure for reactivating a licence after cancellation of a decoration system approval

If the powder supplier wishes to reapply for a licence, an inspection of the plant shall be carried out <u>within one month</u> after the date of withdrawal, and the inspection report shall be submitted to the GL and the Certification Body.

- If this inspection is unsatisfactory, the licence number shall be indefinitely cancelled.*
- If the inspection is satisfactory, the supplier shall submit the basic decorations for approval of a new decoration system.
 - If the results of the laboratory tests on one or more basic decorations are unsatisfactory, the licence number shall be indefinitely cancelled.*
 - If the laboratory test results are satisfactory, the licence shall be reactivated with the same licence number.

TABLE 4b: PROCEDURE FOR REACTIVATING A LICENCE AFTER CANCELLATION OF A DECORATION SYSTEM APPROVAL

REPEAT INSPECTION RESULT	ACTIONS			
SATISFACTORY	► LABORATORY TESTS for approval of a new decoration system	TESTS RESULTS SATISFACTORY TEST RESULTS UNSATISFACTORY	LICENCE RE-ACTIVATED (WITH THE SAME LICENCE NO.) PS No. CANCELLED *	FLORIDA TEST
UNSATISFACTORY	PS No. CANCELLED			

3.2.9 Powder supplier's right of appeal

The powder supplier shall receive a copy of each test and inspection report. If the results do not meet the requirements, full details and reasons shall be given.

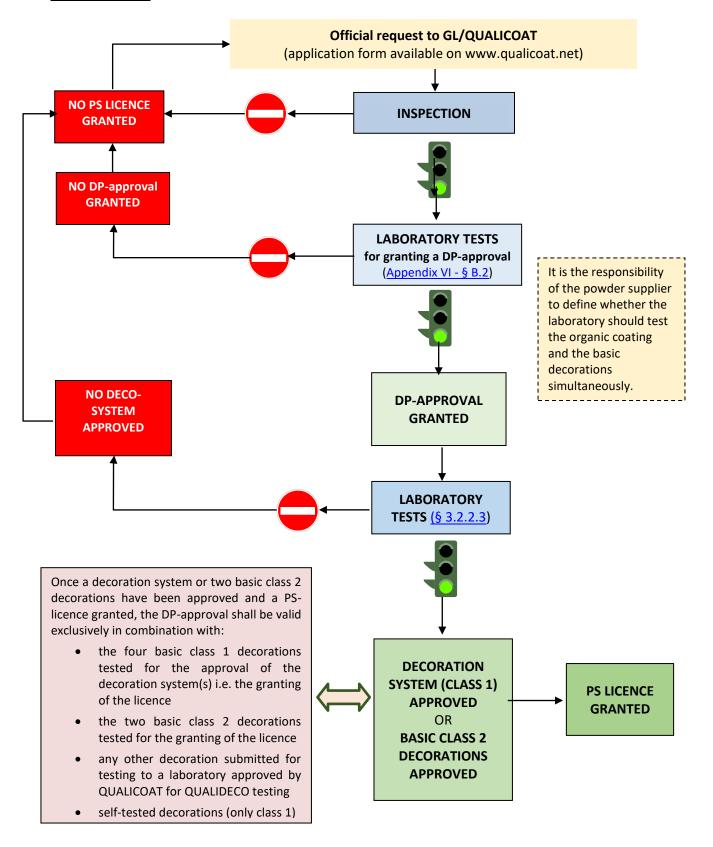
The powder supplier shall be entitled to appeal to the General Licensee, or to QUALICOAT in countries where there is no General Licensee, within 10 working days after receiving notification of the Florida test results from the GL or from QUALICOAT in countries where there is no General Licensee.

Approved: 22.11.2024 Owner: QUALICOAT Page 28|82

Valid from: 01.01.2025 QDC Spec Version: 01 New Logo

^{*} If the powder supplier applies for a licence again, a <u>new licence number</u> shall be granted after satisfactory inspection and laboratory tests results.

Flow chart No. 3- GRANTING OF A LICENCE TO A POWDER SUPPLIER

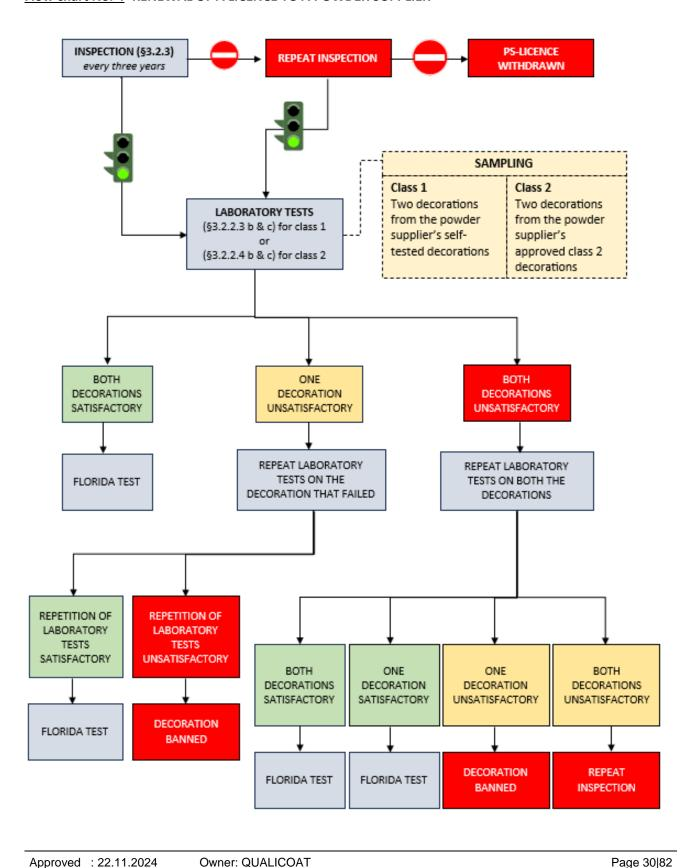


Approved : 22.11.2024 Valid from : 01.01.2025 Owner: QUALICOAT

QDC Specifications Appendix QCT SPEC 2025 -MASTER VERSION with



Flow chart No. 4- RENEWAL OF A LICENCE TO A POWDER SUPPLIER



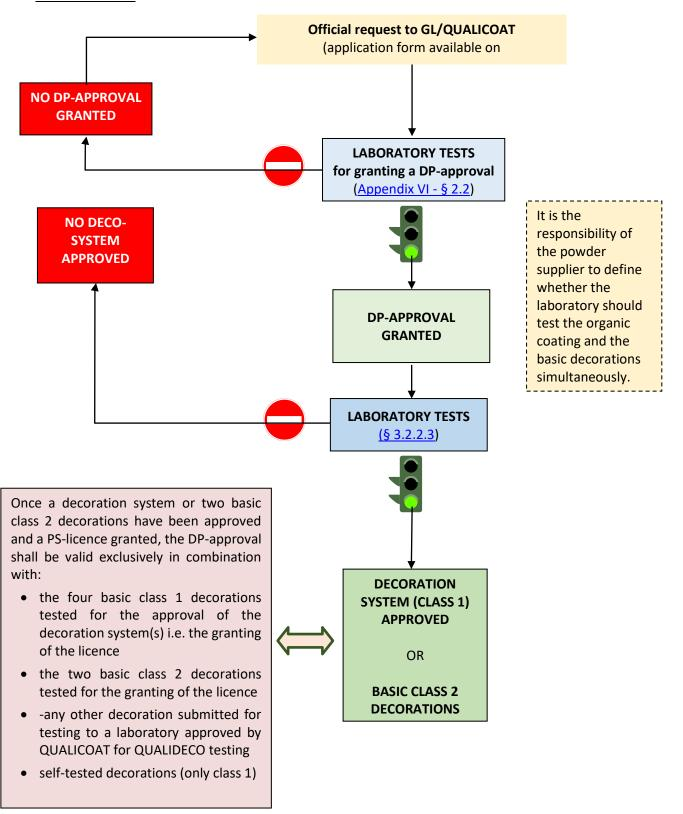
Approved : 22.11.2024 Valid from : 01.01.2025 Version: 01

Page 30|82 QDC Specifications Appendix QCT SPEC 2025 -MASTER VERSION with



MASTER VERSION - V01

Flow chart No. 5- GRANTING OF APPROVALS TO A LICENSED POWDER SUPPLIER



Approved : 22.11.2024 Valid from : 01.01.2025 : 01

Version

Owner: QUALICOAT

Page 31|82

QDC Specifications Appendix QCT SPEC 2025 -MASTER VERSION with

New Logo



Chapter 4

LICENSING OF DECORATORS FOR SUBLIMATION TECHNOLOGY

Version : 01

Owner: QUALICOAT QDC Specifications Appendix QCT SPEC 2025 -MASTER VERSION with

New Logo





LICENSING OF DECORATORS FOR SUBLIMATION 4. TECHNOLOGY

Decorations using sublimation technology are obtained by transferring an image from a support (that can be paper or plastic film) to a coated surface with a special process using temperature and/or pressure and/or under vacuum.

The decorators are responsible for checking that the decorations they use have been tested and approved by QUALICOAT (QUALIDECO) or are included in their suppliers' lists of self-tested decorations as described in Appendix II.

- Class 1: The decorator shall only use decorations that are approved or are included in the suppliers' lists of self-tested decorations as described in Appendix II.
- Class 2: The decorator shall only use decorations approved in accordance with § 3.1.5 and § 3.2.5.

4.1. Work specifications for decorators using sublimation technology (REQUIREMENTS)

4.1.1 Sublimation

To produce decorated products, the decorator shall have a sublimation process that operates with a system to check the metal temperature, under the conditions prescribed by the suppliers in the technical data sheets.

4.1.2 Laboratory

The decorator shall at least be equipped with the following apparatus:

- specular glossmeter
- instrument for measuring coating thickness ٠
- equipment to check metal temperature (for instance thermo labels or a temperature recorder).

Each piece of apparatus shall have a data sheet showing the apparatus identification number and calibration checks.

In-house control 4.1.3

Traceability of all raw materials used for the decoration process is a requirement. The decorator shall ensure unique identification of the decorated products and maintain records.

The decorator shall monitor the production processes and inspect the decorated products as follows:

INCOMING MATERIALS

The decorator shall keep a register showing all data relating to the material received and to be decorated (date, coating applicator's reference, customer, DP-No.14 of base coating, powder

¹⁴ See Appendix VI – Approval of organic coatings for sublimation (DP-No.)

Approved : 22.11.2024 Owner: QUALICOAT Page 33|82 QDC Specifications Appendix QCT SPEC 2025 -MASTER VERSION with



MASTER VERSION - V01

coating reference code, film supplier, decoration designation, film reference code). 15

The coated material shall be delivered by the coating applicator to the decorator with an applicator certificate (for example a copy of the in-house control records relating to the lot). This certificate shall be archived by the decorator.

The maximum time allowed between coating and decoration is two weeks. During this period, the coated material shall be protected from dust and all kinds of contamination.

COATED PRODUCTS

a) Gloss (ISO 2813)

Gloss values shall be provided by the coating applicator for every lot of coated products (one lot represents a customer's complete order in one colour or that part of the order which is in the plant).

If the gloss cannot be measured with apparatus, a visual assessment shall be performed.

The results of these analyses shall be entered in some record (register) readily accessible to the inspector, showing the nominal values and maximum values not to be exceeded.

b) Coating thickness (ISO 2360)

The coating thickness measurements shall be provided by the coating applicator on at least as many samples as specified below:

Lot size	Number of samples (random selection)	Acceptance limit for rejected samples
1 – 10	All	0
11 – 200	10	1
201 – 300	15	1
301 – 500	20	2
501 – 800	30	3
801 – 1,300	40	3
1,301 – 3,200	55	4
3,201 – 8,000	75	6
8,001 – 22,000	115	8
22,001 – 110,000	150	11

The results of these measurements (minimum and maximum values) shall be entered and retained on some record readily accessible to the inspector.

DECORATED PRODUCTS

Appearance

Appearance shall be evaluated visually on significant surfaces of the decorated products by comparison with a reference sample or as agreed with the customer.

The significant surface shall be defined by the customer and is that part of the total surface that is essential to the appearance and serviceability of the item. Edges, deep recesses and secondary surfaces are not included in the significant surface.

The coating on the significant surface shall not have any scratches through to the base metal. When the coating on the significant surface is viewed at an oblique angle of about 60° to the

Approved : 22.11.2024

Owner: QUALICOAT QDC Specifications Appendix QCT SPEC 2025 -MASTER VERSION with Page 34|82

Valid from : 01.01.2025

¹⁵ See Appendix I – Example of in-house control checklists for decorators.



MASTER VERSION - V01

upper surface, none of the defects listed below shall be visible from a distance of three metres: excessive roughness, runs, blisters, inclusions, craters, dull spots, pinholes, pits, scratches or any other unacceptable flaws.

When viewed on-site, these criteria shall be fulfilled as follows:

- for parts used outdoors: viewed at a distance of 5 m
- for parts used indoors: viewed at a distance of 3 m

CONDITIONS FOR CURING POWDER COATING

The curing conditions of the powder coating shall be monitored to ensure compliance with the powder supplier's data sheet by measuring the temperature according to the QUALICOAT Specifications for in-house control.

SUBLIMATION TEMPERATURE CONDITIONS

The sublimation temperature conditions shall be monitored to ensure compliance with the film supplier's data sheet by measuring the temperature at least once a day on one point of the section surface and at least once a week at three different points in the oven to ensure uniform sublimation.

4.2. Testing and samples required for granting a licence

An inspection of the decorator's plant shall be carried out and laboratory tests shall be performed as follows to ensure that the decorations meet the requirements.

Class 1

Samples of two decorations selected from the suppliers' lists of self-tested decorations shall be taken from production by the inspector, to be tested in a laboratory approved by QUALICOAT for QUALIDECO testing.

Class 2

Samples of two decorations selected from the suppliers' lists of class 2 decorations approved in accordance §§ 3.1.2.3/3.1.5 and §§ 3.2.2.4/3.2.5 shall be taken from production by the inspector, to be tested in a laboratory approved by QUALICOAT for QUALIDECO testing.

4.2.1 Inspection

The inspection shall include the following aspects:

a) SUBLIMATION PROCESS

As specified in § 4.1.1 and § 4.1.3.

b) LABORATORY EQUIPMENT

As specified in § 4.1.2 to ensure that the equipment is available and functional.

c) DECORATED PRODUCTS

The inspector shall perform the following tests on the decorated parts using his own equipment:

- Appearance
- Gloss (see § 2.1.)

Approved : 22.11.2024 Owner: QUALICOAT Page 35|82 Valid from: 01.01.2025 QDC Specifications Appendix QCT SPEC 2025 -MASTER VERSION with

Version : 01



MASTER VERSION - V01

Coating thickness (see § 2.4.).

Rejected parts, including the rejects due to insufficient temperature, should not be taken into consideration when finished products are inspected.

d) IN-HOUSE CONTROL AND REGISTERS

The inspector shall check that in-house control has been carried out in accordance with § 4.1.3 and that registers are correctly maintained.

4.2.2 **Tests**

- Gloss (see <u>§ 2.1.</u>)
- Coating thickness (see § 2.2.)
- Accelerated weathering test (see § 2.4.)
- Resistance to humid atmospheres containing sulphur dioxide (see § 2.3.)
- Natural weathering test in Florida, for class 2 decorations only (see § 2.5.).

4.2.3 Conformity assessment for granting a licence

The inspector shall submit the inspection report to the General Licensee.

Under the supervision of QUALICOAT, the General Licensee shall follow the procedure below:

- c) If the results of the inspection and laboratory tests meet the requirements, a licence to use the QUALICOAT (QUALIDECO) quality label shall be granted to the decorator.
- d) If the results of the inspection or laboratory tests do not meet the requirements, the applicant shall be informed that the licence to use the quality label cannot be granted for the time being, stating the reasons. A new application may be made only when the company has given notification that it has rectified the deficiencies recorded.

TABLE 7: PROCEDURE FOR GRANTING A LICENCE TO A DECORATOR

INSPECTION RESULT	ACTIONS		
SATISFACTORY	► LABORATORY TESTS ^(a)	TEST RESULTS SATISFACTORY	LICENCE GRANTED
SATISFACTORY		TEST RESULTS UNSATISFACTORY	LICENCE NOT GRANTED ^(b)
UNSATISFACTORY	LICENCE NOT GRANTED ^(b)		

a) Two decorations selected by the inspector during his visit shall be tested in accordance with § 4.2.2.

Approved : 22.11.2024 Owner: QUALICOAT Page 36|82 Valid from : 01.01.2025 QDC Specifications Appendix QCT SPEC 2025 -MASTER VERSION with

b) A new application may be made only when the company has given notification that it has rectified the deficiencies recorded.



MASTER VERSION - V01

4.3. Renewing a decorator's licence for sublimation technology

The renewal of a QUALICOAT (QUALIDECO) licence is based on the inspection results and the results of the tests carried out on decorations selected by the inspectors.

4.3.1 Inspection

After a plant has been granted a QUALICOAT (QUALIDECO) licence, it shall be inspected once a year before the end of June, in accordance with § 4.2.1.

Class 1

During the inspection, the inspector shall check the production and select randomly one decoration from the suppliers' list of self-tested decorations and one decoration from the decorator's list of approved decorations in sufficient number and size to carry out the laboratory tests.

If the decorator uses only self-tested decorations, the sampling shall be done from the suppliers' list of self-tested decorations.

If the decorator uses only decorations belonging to a decoration system and approved according to § 4.4., the sampling shall be done from the decorator's list of approved decorations.

The inspectors shall use the self-tested decoration lists during their visits and check whether any decoration used by a decorator is not included in the lists.

- If the inspector finds a decoration that is neither in the list of the decorator's approved decorations nor in a list of self-tested decorations, he shall ask the decorator to contact his supplier. If the supplier confirms that the decoration has already been tested, the list of self-tested decorations shall be updated by the supplier within two weeks.
- If no evidence of such self-testing (dated report and test panels) can be provided to the inspector by this deadline, the inspection of the decorator's plant shall be considered unsatisfactory.

If a decorator is only able to produce one decoration during an inspection, the inspector shall identify a second decoration from the list of self-tested decorations or from the decorator's list of approved decorations to be sent within 10 days to the laboratory responsible for testing.

Class 2

During the inspection, the inspector shall check production and select randomly one decoration from the decorator's list of approved decorations and one decoration from the list of suppliers' approved class 2 decorations in sufficient number and size to carry out the laboratory tests and the Florida test.

If a decorator is only producing class 2 decorations and is not able to produce class 2 decorations on the day of the inspection, the two class 2 decorations selected by the inspector shall be provided to the testing laboratory within 10 days.

Both classes

If the in-house control of the decorator shows that both classes of decorations are produced, two decorations of each class shall be tested, even if the plant is producing only class 2 or only class 1 decorations on the day of the inspection. Marketing materials shall also be examined to check that the QUALICOAT (QUALIDECO) licence is used for approved decorations only.

Unforeseen problems during renewal inspections

Approved : 22.11.2024 Owner: QUALICOAT Page 37|82

Valid from: 01.01.2025 QDC Specifications Appendix QCT SPEC 2025 -MASTER VERSION with



MASTER VERSION - V01

In cases of unforeseen problems arising at short notice, or in the case that the sublimation process is not in use on the day of the inspection, the following rule shall apply:

- The inspector shall fill in the inspection report on the basis of the documentation of the in-house control and shall take the samples for laboratory tests from finished products.
- If such samples are not available on the day of the inspection, the inspector shall identify two decorations per class from the decorator's list of approved decorations to be sent within 10 days to the laboratory responsible for testing.
- If the decorator fails to do so, the inspection shall be evaluated as 'not satisfactory'.

4.3.2 **Tests**

The tests are the same as for granting a QUALICOAT (QUALIDECO) licence (see § 4.2.2).

4.3.3 Conformity assessment for renewing a licence

The inspector shall submit the inspection report to the General Licensee or QUALICOAT for evaluation within one month from the date of the inspection.

The testing laboratory shall submit the laboratory tests report to the General Licensee or QUALICOAT for evaluation within four months from the date of the inspection.

Under the supervision of QUALICOAT, the General Licensee shall follow the procedure below:

- If the results of the inspection are satisfactory and the laboratory tests on every decoration meet the requirements, authorisation to use the QUALICOAT (QUALIDECO) label shall continue.
- If the results of the inspection are satisfactory, but the laboratory tests on one or more decoration(s) do not meet the requirements, the decorator shall ask the powder and film suppliers to provide a new powder coating sample and a new film sample respectively, with the same reference codes as the materials used for preparing the unsatisfactory decoration(s), in order to prepare new decorated samples for repeating the laboratory tests within one month.
- If the results of all the repeat laboratory tests meet the requirements, authorisation to use the QUALICOAT (QUALIDECO) label shall continue.
- If the results of these repeat laboratory tests are again unsatisfactory, the decorator shall no longer be allowed to use the decoration(s) that failed, but the licence shall be renewed. In addition, the decoration(s) that failed shall be recorded in a list of banned decorations appended to the decorator's certificate.

Approved : 22.11.2024 Owner: QUALICOAT Page 38|82



MASTER VERSION - V01

TABLE 8: PROCEDURE FOR RENEWING A DECORATOR'S LICENCE

			_			
z	INSPECTION RESULT	ACTIONS				
INSPECTION	SATISFACTORY	► LABORATORY TESTS (a)				
INSP	UNSATISFACTORY	► REPEAT INSPECTION	REPETITION OF INSPECTION	SATISFACTORY UNSATISFACTORY		PRATORY TESTS (a) E WITHDRAWN
		INSI ECTION	insi Echion	ONSATISTACTOR		ASSESSMENT
IS	LABORATORY TEST RESULTS	ACTIONS			LICENCE	DECORATION(S)
RY TESTS	BOTH DECORATIONS SATISFACTORY	NO ACTION			RENEWED	APPROVED/ RENEWED
LABORATORY	1 DECORATION SATISFACTORY 1 DECORATION UNSATISFACTORY	► REPEAT LABORATORY TESTS ON THE	REPETITION ON DECORATOR'S SAMPLES	SATISFACTORY	RENEWED	APPROVED/ RENEWED
	BOTH DECORATIONS UNSATISFACTORY	DECORATION(S) THAT FAILED (b)	SAIVIPLES	UNSATISFACTORY	RENEWED	BANNED (c)

FOR CLASS 2 DECORATIONS:

	FLORIDA TEST RESULT	DECORATION		
IDA	SATISFACTORY	APPROVED		
FLOR	UNSATISFACTORY	BANNED (3)		

- a) During the inspection, the inspector shall check production and select samples in accordance with § 4.3.1.
- b) After receiving notification of unsatisfactory results, the decorator shall ask the powder and film suppliers to provide a new powder coating sample and a new film sample respectively, with the same reference codes as the materials used for preparing the unsatisfactory decorations, in order to prepare new decorated samples for repeating the laboratory tests
- c) Every banned decoration shall be recorded in a list of banned decorations appended to the decorator's certificate.

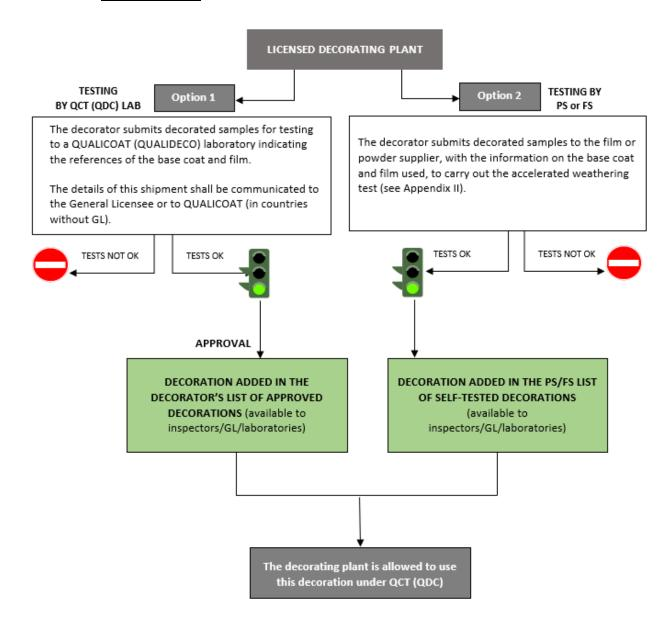
4.4. Testing and approval of class 1 decorations

Licensed decorators are allowed to use all the decorations included in the list of self-tested decorations of their supplier(s).

Within a decoration system (DP-No. + FS-No.), any decoration not included in the list of self-tested decorations of a licensed powder or film supplier can only be included in the decorator's list of approved decorations if satisfactory tests have been carried out by a QUALICOAT (QUALIDECO) laboratory.

Owner: QUALICOAT Approved : 22.11.2024 Page 39|82 Valid from : 01.01.2025

Flow chart No. 6- TESTING AND APPROVAL OF CLASS 1 DECORATIONS



4.5. Testing and approval of class 2 decorations

Licensed decorators are allowed to use only the decorations included in their list of approved decorations.

Decorations, other than those tested for the granting of a licence, can be added to the decorator's list of approved decorations only if satisfactory tests have been carried by a QUALICOAT (QUALIDECO) laboratory.

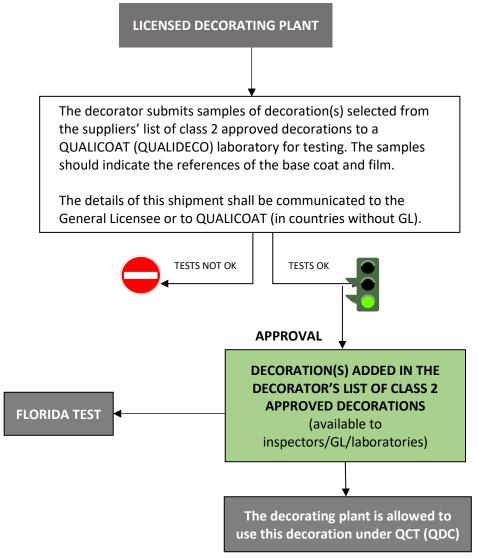
Approved : 22.11.2024 Owner: QUALICOAT Page 40|82

Valid from : 01.01.2025 QDC Specifications Appendix QCT SPEC 2025 -MASTER VERSION with : 01 New Logo

Version



Flow chart No. 7 - TESTING AND APPROVAL OF CLASS 2 DECORATIONS



4.6. **Banned decorations**

Every decoration that is not satisfactory after repetition of the laboratory tests (all classes) or after the Florida test (class 2 decorations) shall be banned and published on the QUALICOAT website in a list appended to the decorator's certificate.

4.7. Decorator's right of appeal

The decorator shall receive a copy of each inspection report. If the results do not meet the requirements, full details and reasons shall be given. The licensee shall be entitled to appeal within 10 days.

4.8. Withdrawal of a decorator's licence for sublimation technology

Owner: QUALICOAT Approved : 22.11.2024 Page 41|82 Valid from : 01.01.2025 QDC Specifications Appendix QCT SPEC 2025 -MASTER VERSION with

Version : 01

New Logo



MASTER VERSION - V01

A licence shall be withdrawn in the following cases:

- after two consecutive unsatisfactory inspections and as soon as four decorations have been banned due to unsatisfactory laboratory test results (both classes) or natural weathering test results (class 2).
- if the decoration plant ceases its sublimation activities.
- if the decoration plant transfers its sublimation activities to another production site.

Approved : 22.11.2024 Owner: QUALICOAT Page 42|82 Valid from : 01.01.2025



Chapter 5

APPROVALS FOR POWDER-ON-POWDER TECHNOLOGY

Approved : 22.11.2024 Owner: QUALICOAT Page 43|82

Valid from: 01.01.2025 QDC Specifications Appendix QCT SPEC 2025 -MASTER VERSION with

5. APPROVALS FOR POWDER-ON-POWDER TECHNOLOGY

5.1. Basic principles

- a) The base and top coatings shall be produced by the same manufacturer and approved by QUALICOAT as class 1 or class 2 powder coatings.
- b) The decoration may be produced with the same P-Number or with different P-Numbers.
- c) The curing conditions of the base and top coatings shall be defined by the powder supplier in the technical data sheet.

5.2. Granting a P/P approval to a powder supplier

For an approval for powder-on-powder technology to be granted, laboratory tests shall be carried out as prescribed in § 5.2.1 on the following light and dark wood finishes:

- WALNUT decoration to check the compatibility of the colours RAL 8011 (base coat) and RAL 8017 (topcoat).
- PINE decoration to check the compatibility of the colours RAL 8001 (base coat) and RAL 8014 (topcoat).

If a combination of two different P-Numbers is used, the powder coatings shall be applied in a clearly defined sequence (i.e., one P-Number must be defined as the base coat and the other as the topcoat).

5.2.1 Tests

The following tests shall be carried out:

- Resistance to humid atmospheres containing sulphur dioxide (see § 2.3.)
- Intercoating adhesion test (see § 2.6.)
- Accelerated weathering test (see § 2.4.)
- Natural weathering test (see § 2.5.).

5.2.2 Assessment of test results

The laboratory shall submit the test report to the General Licensee or to QUALIDECO in countries where there is no General Licensee.

The test reports shall be assessed by the General Licensee. Under the supervision of QUALICOAT, the General Licensee shall decide whether or not to grant a P/P approval.

- If the results of the laboratory tests prescribed in § 5.2.1 meet the requirements, the P/P approval shall be granted.
- If the results of any of the laboratory tests do not meet the requirements, the manufacturer of the organic coating material tested shall be informed that no P/P approval can be granted for the time being, stating the details and reasons.

Approved : 22.11.2024 Owner: QUALICOAT Page 44|82

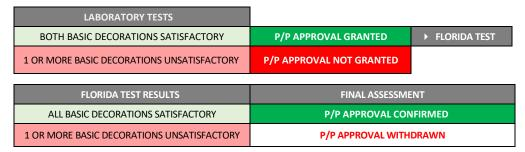
Valid from: 01.01.2025 QDC Specifications Appendix QCT SPEC 2025 -MASTER VERSION with





The approval shall be confirmed if the results of the natural weathering test are satisfactory. Otherwise, the approval shall be withdrawn.

TABLE 9: PROCEDURE FOR GRANTING AN APPROVAL FOR POWDER-ON-POWDER TECHNOLOGY



5.2.3 Publication of approvals

QUALICOAT shall publish a list of all P/P approvals (combinations of the same P-Number or of different P-Numbers).

5.3. Renewing a P/P approval

5.3.1 Tests

Every year, the powder supplier shall submit powders (base and top coatings) for the tests prescribed in § 5.2.1 to be carried out on two decorations chosen by QUALICOAT/QUALIDECO.

5.3.2 Assessment of test results

The laboratory shall submit the test report to the General Licensee or to QUALICOAT in countries where there is no General Licensee.

The test reports shall be assessed by the General Licensee. Under the supervision of QUALICOAT, the General Licensee shall decide whether or not to renew the approval.

- If the results of the laboratory tests prescribed in § <u>5.2.1</u> meet the requirements, the approval shall be renewed.
- If the results of any of the laboratory tests prescribed in § 5.2.1 do not meet the requirements, the manufacturer of the organic coating material tested shall be informed that all of the tests must be repeated within one month, using new samples.
- If the results of the second series of tests are again unsatisfactory, the decoration(s) shall be banned.

The renewal of the approval shall be confirmed if the results of the natural weathering test prescribed in § 5.2.1 are satisfactory. Otherwise, the unsatisfactory decoration(s) shall be banned.

Approved: 22.11.2024 Owner: QUALICOAT Page 45|82

Valid from: 01.01.2025 QDC Specifications Appendix QCT SPEC 2025 -MASTER VERSION with





If a powder manufacturer has failed for any reason to submit the required colours to the laboratory on time and if no samples were sent to Florida as a result, two renewal decorations chosen by QUALICOAT/QUALIDECO shall be banned.

TABLE 10: PROCEDURE FOR RENEWING A P/P APPROVAL

LABORATORY TESTS			
ALL DECORATIONS SATISFACTORY	APPROVAL F		
1 OR MORE DECORATIONS UNSATISFACTORY	REPETITION OF TESTS ON FAILED	SATISFACTORY	▶ FLORIDA TEST
1 OK WORE DECONATIONS ON SATISFACTORY	DECORATION(S)	UNSATISFACTORY	DECORATION(S) BANNED)

FLORIDA TEST		
ALL DECORATIONS SATISFACTORY	APPROVAL ONFIRMED	
1 OR MORE DECORATIONS UNSATISFACTORY	DECORATION(S) BANNED	5.4.

Banned P/P

decorations

Every decoration that is not satisfactory after repetition of the laboratory tests or after the Florida test shall be banned and published on the <u>QUALICOAT website</u> in a list of banned decorations.

The manufacturers shall have banned decorations tested again as soon as possible after having received notification.

Decorations with unsatisfactory results that are undergoing re-testing shall be considered as suspended.

5.5. Powder supplier's right of appeal

The powder supplier shall receive a copy of each test and inspection report. If the results do not meet the requirements, full details and reasons shall be given.

The powder supplier shall be entitled to appeal to the General Licensee, or to QUALICOAT in countries where there is no General Licensee, within 10 working days after receiving notification of the Florida test results from the GL or from QUALICOAT in countries where there is no General Licensee.

5.6. Withdrawal of a P/P approval

An approval shall be withdrawn by QUALICOAT in the following cases:

BOTH CLASSES

Approved : 22.11.2024 Owner: QUALICOAT Page 46|82

Valid from: 01.01.2025 QDC Specifications Appendix QCT SPEC 2025 -MASTER VERSION with



MASTER VERSION - V01

- as soon as four decorations have been banned due to unsatisfactory laboratory or natural weathering test results.
- after cancellation of one or more QUALICOAT approval(s) (P-No.) related to the P/P approval.

Approved : 22.11.2024 Owner: QUALICOAT Page 47|82

Valid from: 01.01.2025 QDC Specifications Appendix QCT SPEC 2025 -MASTER VERSION with



Chapter 6 LICENSING OF DECORATORS FOR **POWDER-ON-POWDER TECHNOLOGY**

Approved : 22.11.2024 Owner: QUALICOAT Page 48|82

Valid from : 01.01.2025 QDC Specifications Appendix QCT SPEC 2025 -MASTER VERSION with New Logo

Version : 01



6. LICENSING OF DECORATORS FOR POWDER-ON-POWDER TECHNOLOGY

This effect is obtained in two steps: the base coating (A) is first applied and partially cured. Then, in a second step, the top coating (B) is applied over the base coat using a special filter and following a specific pattern. The system is then fully cured.

Basic principles:

- The base and top coatings shall be produced by the same manufacturer.
- The curing conditions of the base and top coatings shall be defined by the powder suppliers, and appropriate technical data sheets shall be available in the decorator's plant.
- The base and top coatings shall be approved by QUALICOAT as class 1 or class 2 powder coatings with the same P-Number or with different P-Numbers.
- The powder-on-powder combination shall be approved in accordance with § 5.2.
- The base and top coatings shall be applied at the same production site.

6.1. Work specifications for decorators using powder-on-powder technology (REQUIREMENTS)

6.1.1 Curing

To produce decorated products, the decorator shall have a curing process that operates with a system to check the metal temperature, under the conditions prescribed by the powder suppliers in their technical data sheets.

6.1.2 Laboratory

The decorator shall at least be equipped with the following apparatus:

- specular glossmeter
- instrument for measuring coating thickness
- equipment to check metal temperature (temperature recorder).

Each piece of apparatus shall have a data sheet showing the apparatus identification number and calibration data recorded.

6.1.3 In-house control

Traceability of all raw materials used for the decoration process is a requirement. The decorator shall ensure unique identification of the decorated products and maintain records.

The decorator shall monitor the production processes and inspect the decorated products as follows:

Incoming materials

Approved: 22.11.2024 Owner: QUALICOAT Page 49|82

Valid from: 01.01.2025 QDC Specifications Appendix QCT SPEC 2025 -MASTER VERSION with



MASTER VERSION - V01

The decorator shall keep a register showing all data relating to the material received and to be decorated (date, lot, coating applicator, coating applicator's licence number, powder supplier, powder approval number, basic colour). An example is shown in <u>Appendix I</u>.

The coated material shall be delivered by the coating applicator to the decorator with an applicator report (for example a copy of the in-house control records relating to the lot). This report shall be archived by the decorator.

The maximum time allowed between coating and decoration is one week. During this period, the coated material shall be protected from dust and all kinds of contamination.

Decorated products

a) Gloss (ISO 2813)

The gloss shall be measured for every lot of decorated products (one lot represents a customer's complete order in one colour or that part of the order which is in the plant).

If the gloss cannot be measured with apparatus, a visual assessment shall be performed by comparison with reference samples agreed with the customer.

The results of these analyses shall be entered in some record (register) readily accessible to the inspector, showing the nominal values and maximum values not to be exceeded.

b) Coating thickness (ISO 2360)

The coating thickness shall be measured on at least as many samples as specified below:

Lot size	Number of samples (random selection)	Acceptance limit for rejected samples
1-10	All	0
11 – 200	10	1
201 – 300	15	1
301 – 500	20	2
501 – 800	30	3
801 – 1,300	40	3
1,301 – 3,200	55	4
3,201 – 8,000	75	6
8,001 – 22,000	115	8
22,001 – 110,000	150	11

The results of these measurements (minimum and maximum values) shall be entered and retained on some record readily accessible to the inspector.

c) Appearance

Appearance shall be evaluated visually on significant surfaces of the decorated products by comparison with a reference sample or as agreed with the customer.

The **significant surface** shall be defined by the customer and is that part of the total surface that is essential to the appearance and serviceability of the item. Edges, deep recesses and secondary surfaces are not included in the significant surface.

The coating on the significant surface shall not have any scratches through to the base metal. When the coating on the significant surface is viewed at an oblique angle of about

Approved: 22.11.2024 Owner: QUALICOAT Page 50|82

Valid from: 01.01.2025 QDC Specifications Appendix QCT SPEC 2025 -MASTER VERSION with





60° to the upper surface, none of the defects listed below shall be visible from a distance of three meters: excessive roughness, runs, blisters, inclusions, craters, dull spots, pinholes, pits, scratches or any other unacceptable flaws.

When viewed on-site, these criteria shall be fulfilled as follows:

- for parts used outdoors: viewed at a distance of 5 m
- for parts used indoors: viewed at a distance of 3 m

Curing conditions

The curing conditions of the powder coating shall be monitored to ensure compliance with the powder supplier's data sheet by measuring the temperature according to the QUALICOAT Specifications for in-house control.

6.2. Granting a QUALIDECO licence to a decorator for powder-on-powder technology

6.2.1 Testing and samples required for granting a licence

Provided that the company fulfils all the preliminary conditions, and a written application has been submitted to the General Licensee (or QUALICOAT in countries where there is no GL), an inspection of the decorator's plant shall be carried out and laboratory tests shall be performed as follows to ensure that the decorations meet the requirements.

a) LABORATORY EQUIPMENT

b) DECORATED PRODUCTS

The inspectors shall perform the following tests on the decorated parts using their own equipment:

- Appearance
- Gloss
- Coating thickness.

Rejected parts, including the rejects due to insufficient temperature, should not be taken into consideration when finished products are inspected.

c) IN-HOUSE CONTROL AND REGISTERS

The inspector shall check that in-house control has been carried out in accordance with § 6.1.3 and that registers are correctly maintained.

6.2.2 Tests

The following tests shall be carried out on samples of <u>two decorations</u> per class taken by the inspector from a production lot for exterior architectural applications. Corrosion tests shall be performed on single samples:

- Resistance to humid atmospheres containing sulphur dioxide (see § 2.3.)
- Intercoating adhesion test (see § 2.6.)
- Accelerated weathering test (see § 2.4.)

Approved: 22.11.2024 Owner: QUALICOAT Page 51|82 Valid from: 01.01.2025 QDC Specifications Appendix QCT SPEC 2025 -MASTER VERSION with



MASTER VERSION - V01

Natural weathering test (see § 2.5.): for class 2 decorations only.

6.2.3 Conformity assessment for granting a licence

The inspector shall submit the inspection report to the General Licensee.

Under the supervision of QUALICOAT, the General Licensee shall follow the procedure below:

- If the results of the inspection and laboratory tests meet the requirements, a licence to use the QUALICOAT (QUALIDECO) quality label shall be granted to the decorator.
- If the results of the inspection or laboratory tests do not meet the requirements, the applicant shall be informed that the licence to use the quality label cannot be granted for the time being, stating reasons. A new application may be made only when the company has given notification that it has rectified the deficiencies recorded.

TABLE 11: PROCEDURE FOR GRANTING A QUALIDECO LICENCE TO A DECORATOR (POWDER-ON-**POWDER, CLASS 1)**

INSPECTION RESULT	ACTIONS		
CATICEACTORY	► LABORATORY TESTS ^(a)	TEST RESULTS SATISFACTORY	LICENCE GRANTED
SATISFACTORY		TEST RESULTS UNSATISFACTORY	LICENCE NOT GRANTED (b)
UNSATISFACTORY	LICENCE NOT GRANTED (b)		

a) Two decorated samples selected by the inspector during his visit shall be tested in accordance with § 6.2.2.

6.2.4 Approval of class 2 decorations

After a decoration plant has been granted a licence to use the quality label for powder-on-powder technology, class 2 decorations clearly identified by specific base and top coating codes shall be approved as class 2 if all the results of the laboratory tests prescribed in § 6.2.2. are satisfactory.

The list of approved class 2 decorations shall be published on the **QUALICOAT** website together with the decorator's certificate.

Approved : 22.11.2024 Owner: QUALICOAT Page 52|82

Valid from : 01.01.2025 QDC Specifications Appendix QCT SPEC 2025 -MASTER VERSION with New Logo

Version : 01

b) A new application may be made only when the company has given notification that it has rectified the deficiencies recorded.





6.3. Renewing a decorator's QUALIDECO licence for powder-on-powder technology

The renewal of a QUALICOAT (QUALIDECO) licence is based on the inspection results and the results of the tests carried out on decorations selected by the inspectors.

6.3.1 Inspection

After a plant has been granted a QUALICOAT (QUALIDECO) licence, it shall be inspected once a year before the end of June, in accordance with § 6.2.1.

Marketing materials shall also be examined in order to check that the licence is used for approved decorations only.

Class 1

During the inspection, the inspector shall check the production and select randomly one decoration from the decorator's list of approved decorations and one decoration from a production lot for exterior architectural applications.

If a decorator is only able to produce one decoration during an inspection, the inspector shall identify a second decoration from the list of the decorator's approved decorations or from a production lot to be sent within 10 days to the laboratory responsible for testing.

Class 2

During the inspection, the inspector shall check the production and select samples of two decorations¹⁶ from the decorator's list of approved decorations in sufficient number and size to carry out the laboratory tests and the Florida test.

If a decorator is only producing class 2 decorations and is not able to produce class 2 decorations on the day of the inspection, the two class 2 decorations selected by the inspector shall be provided to the testing laboratory within 10 days.

Unforeseen problems during renewal inspections

In cases of unforeseen problems arising at short notice, or in the case that the curing process is not in use on the day of the inspection, the following rule shall apply:

- The inspector shall fill in the inspection report on the basis of the documentation of the inhouse control and shall take the samples for laboratory tests from finished products.
- If such samples are not available on the day of the inspection, the inspector shall identify two decorations per class¹⁶ from the decorator's list of approved decorations to be sent within 10 days to the laboratory responsible for testing.
- If the decorator fails to do so, the inspection shall be evaluated as 'not satisfactory'.

¹⁶ For class 2, just one decoration if only one decoration is approved.





6.3.3 Tests

The tests are the same as for granting a QUALICOAT (QUALIDECO) licence (see § 6.2.2).

6.3.4 Conformity assessment for renewing a licence

The inspector shall submit the inspection report to the General Licensee or QUALIDECO for evaluation within one month from the date of the inspection.

The testing laboratory shall submit the laboratory tests report to the General Licensee or QUALIDECO for evaluation within four months from the date of the inspection..

Under the supervision of QUALICOAT, the General Licensee shall follow the procedure below (also see Tables 12 and 13):

- a) If the results of the inspection and laboratory tests meet the requirements, authorisation to use the QUALICOAT (QUALIDECO) label shall continue for every decoration that meets the requirements.
- b) If the results of the inspection are satisfactory, but the laboratory tests <u>on one or two decorations</u> (class 1 or class 2) do not meet the requirements, the decorator shall be requested to submit the decoration(s) that failed, and the tests shall be repeated within one month.
 - If the results of these repeat laboratory tests meet the requirements, authorisation to use the QUALICOAT (QUALIDECO) label shall continue.
 - If the results of these repeat laboratory tests are again unsatisfactory, the decorator shall no longer be allowed to use the decoration(s) that failed, but the licence shall be renewed. In addition, the decoration(s) that failed shall be recorded in a list of banned decorations appended to the decorator's certificate.
- c) In the case of class 2 decorations, if the results of the Florida test on one or two decorations do not meet the requirements, the decorator shall no longer be allowed to use the decoration(s) that failed, but the licence shall be renewed. In addition, the decoration(s) that failed shall be recorded in a list of banned decorations appended to the decorator's certificate.

<u>TABLE 12</u>: PROCEDURE FOR RENEWING A QUALICOAT (QUALIDECO) LICENCE (POWDER-ON-POWDER, CLASS 1)

	INSPECTION RESULT	ACTIONS			
INSPECTION	SATISFACTORY	► LABORATORY TESTS ^(a)			
SPE		► REPEAT	REPETITION	SATISFACTORY	► LABORATORY TESTS (1)
=	UNSATISFACTORY	INSPECTION	OF INSPECTION	UNSATISFACTORY	LICENCE WITHDRAWN
TESTS	LABORATORY TEST RESULTS	ACTIONS			FINAL ASSESSMENT
LABORATORY TE	BOTH DECORATIONS SATISFACTORY	NO ACTION			LICENCE RENEWED DECORATIONS APPROVED/RENEWED
ABOR	1 DECORATION SATISFACTORY	▶ REPEAT LABORATORY	REPETITION OF	SATISFACTORY	LICENCE RENEWED DECORATION APPROVED/RENEWED
_	 1 DECORATION UNSATISFACTORY 	TESTS ON THE	LABORATORY TESTS	UNSATISFACTORY	LICENCE RENEWED DECORATION BANNED(c)

Approved: 22.11.2024 Owner: QUALICOAT
Valid from: 01.01.2025 QDC Specifications Appendix QCT SPE

QDC Specifications Appendix QCT SPEC 2025 -MASTER VERSION with



MASTER VERSION - V01

	DECORATION THAT FAILED (b)			
			BOTH DECORATIONS SATISFACTORY	LICENCE RENEWED DECORATIONS APPROVED/RENEWED
BOTH DECORATIONS	▶ REPEAT LABORATORY	REPETITION OF	1 DECORATION SATISFACTORY	LICENCE RENEWED DECORATION APPROVED/RENEWED
UNSATISFACTORY	TESTS ON BOTH DECORATIONS ^(b)	LABORATORY TESTS	1 DECORATION UNSATISFACTORY	LICENCE RENEWED 1 DECORATION BANNED (c)
			BOTH DECORATIONS UNSATISFACTORY	LICENCE RENEWED BOTH DECORATIONS BANNED (c)

- a) Every year, two decorations shall be selected by the inspector during his visit and be tested in a laboratory approved by QUALICOAT for QUALIDECO testing.
- b) After receiving notification of the unsatisfactory results, the decorator shall submit (a) new sample(s) of the decoration(s) that failed so that the laboratory tests can be repeated within one month.
- c) Every banned decoration shall be recorded in a list of banned decorations appended to the decorator's certificate.

TABLE 13: PROCEDURE FOR RENEWING A QUALICOAT/QUALIDECO LICENCE (POWDER-ON-POWDER, CLASS 2)

	LABORATORY RESULTS	ACTIONS			
	BOTH DECORATIONS SATISFACTORY	FLORIDA TEST			
	1 DECORATION SATISFACTORY	FLORIDA TEST		RESULTS	ACTIONS
TESTS		REPEAT LABORATORY		SATISFACTORY	FLORIDA TEST
LABORATORY TE	1 DECORATION UNSATISFACTORY	TESTS ON THE DECORATION THAT FAILED ^(a)		UNSATISFACTORY	1 DECORATION BANNED (b)
ABOR/	BOTH DECORATIONS UNSATISFACTORY		REPETITION OF	BOTH DECORATIONS SATISFACTORY	FLORIDA TEST
٥		REPEAT LABORATORY	LABORATORY TESTS	1 DECORATION SATISFACTORY	FLORIDA TEST
		TESTS ON BOTH DECORATIONS ^(a)	12313	1 DECORATION UNSATISFACTORY	1 DECORATION BANNED (b)
				BOTH DECORATIONS UNSATISFACTORY	BOTH DECORATIONS BANNED ^(b)

	FLORIDA TEST RESULTS	FINAL ASSESSMENT		
	BOTH DECORATIONS SATISFACTORY	LICENCE RENEWED		
TEST	BOTTI DECORATIONS SATISFACTORT	DECORATIONS APPROVED/RENEWED		
A TE	1 DECORATION SATISFACTORY	LICENCE RENEWED		
Q €	1 DECORATION SATISFACTORY	DECORATION APPROVED/RENEWED		
LORII	1 DECORATION UNSATISFACTORY	LICENCE RENEWED		
ш	I DECORATION UNSATISFACTORY	1 DECORATION BANNED (b)		
	BOTH DECORATIONS	LICENCE RENEWED		
	UNSATISFACTORY	BOTH DECORATIONS BANNED (b)		

- (1) After receiving notification of the unsatisfactory results, the decorator shall submit (a) new sample(s) of the decoration(s) that failed so that the laboratory tests can be repeated.
- (2) Every banned decoration shall be recorded in a list of banned decorations appended to the decorator's certificate.

6.4. Banned decorations

Owner: QUALICOAT Approved : 22.11.2024 Page 55|82

Valid from: 01.01.2025 QDC Specifications Appendix QCT SPEC 2025 -MASTER VERSION with New Logo

Version : 01



MASTER VERSION - V01

Every decoration that is not satisfactory after repetition of the laboratory tests (all classes) or after the Florida test (class 2 decorations) shall be banned and published on the QUALICOAT website in a list appended to the decorator's certificate.

6.5. Decorator's right of appeal

The decorator shall receive a copy of each inspection report. If the results do not meet the requirements, full details and reasons shall be given. The licensee shall be entitled to appeal within 10 days.

6.6. Withdrawal of a decorator's licence for powder-on-powder technology

A licence shall be cancelled after two consecutive unsatisfactory inspections and as soon as four decorations have been banned due to unsatisfactory laboratory test results (both classes) or natural weathering test results (class 2).

Approved: 22.11.2024 Owner: QUALICOAT Page 56|82

Valid from: 01.01.2025 QDC Specifications Appendix QCT SPEC 2025 -MASTER VERSION with Version: 01 New Logo





Chapter 7

Approved: 22.11.2024 Owner: QUALICOAT Page 57|82

Valid from: 01.01.2025 QDC Specifications Appendix QCT SPEC 2025 -MASTER VERSION with





7. **LOGO**

Authorisation to use the QUALICOAT (QUALIDECO) logo may be granted on condition that the Holder of a QUALICOAT (QUALIDECO) licence (hereinafter referred to as the "Holder") operates in accordance with the Specifications. This authorisation is governed by a contract.

The grant of a licence entitles the Holder to use the logo for the products specified. The licence may not be transferred.

7.1. **Register of Holders**

QUALICOAT shall keep a register showing the name, address and trade description of each Holder, the date on which the licence was granted to the Holder, the number assigned to each Holder, the approved decorations, the date of withdrawal of the licence and any other information or details which QUALICOAT may deem necessary at any time.

The Holder shall notify QUALICOAT forthwith of any changes in name or address.

7.2. Use of the logo by Holders

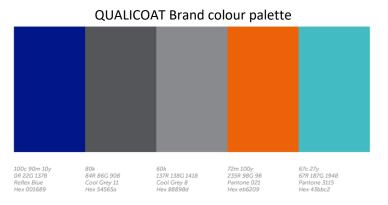
The standard logo should be used whenever possible to maintain brand consistency.



Alternative versions are also available for use in situations where colour printing is not feasible or when a monochrome design is required for aesthetic or practical reasons. Only original logo files should be used, and no attempt should be made to recreate the logo.







Approved: 22.11.2024 Owner: QUALICOAT Page 58|82

Valid from : 01.01.2025 QDC Specifications Appendix QCT SPEC 2025 -MASTER VERSION with : 01

Version New Logo



MASTER VERSION - V01

The Holder may not make any alteration or addition to the logo when using it. In the event that the Holder's own brands or trademarks are used separately on or in connection with his products, these regulations may not be infringed in any manner whatsoever. Holders of a QUALICOAT (QUALIDECO) licence shall at any time provide the General Licensee (GL) with all information required as to the use of the logo.

Whenever making mention of or reference to QUALICOAT (QUALIDECO), the Holder must systematically indicate its licence number. This shall apply both to the use of the logo and in texts.

Whenever the logo is used on a printed label (shipping, bar code, identification labels, etc.), it shall only be used in the following forms:







Improper use of the QUALICOAT (QUALIDECO) logo may lead to the sanctions stipulated in § 7.4.

7.3. Withdrawal of licences

Failure to comply with the Regulations

The GL shall withdraw the licence if the Holder ceases to comply with these regulations and in particular if the Holder is guilty of any improper use of the logo or has failed to pay the annual fee.

In the event of withdrawal of a licence, the Holder shall be given notice in writing by the GL and such notice shall be effective immediately. In such event, all tags, labels, bands, stencils, stamps, wrappers, containers, price lists, business notices, business cards and any other objects in or upon which the logo is affixed shall either be delivered to the GL or, upon the GL's instructions, kept at the disposal of the GL until a new QUALICOAT (QUALIDECO) licence is granted.

Significant changes in a company

In the case of any significant event in a company (change in shareholders or key personnel, new lines), that company shall notify the GL immediately. The GL shall be authorised to make a supplementary visit in order to ensure that the Holder continues to satisfy all the conditions stipulated in the Specifications.

If the Decorator ceases to trade, all tags, labels, bands, stencils, stamps, wrappers, containers, price lists, business notices, business cards and any other objects in or upon which the logo is

Approved: 22.11.2024 Owner: QUALICOAT Page 59|82

Valid from: 01.01.2025 QDC Specifications Appendix QCT SPEC 2025 -MASTER VERSION with



MASTER VERSION - V01

affixed shall either be delivered to the GL or, upon the GL's instructions, kept at the disposal of the GL until a new QUALICOAT (QUALIDECO) licence is granted.

Voluntary surrender

In the event of voluntary surrender of a licence, all tags, labels, bands, stencils, stamps, wrappers, containers, price lists, business notices, business cards and any other objects in or upon which the logo is affixed shall either be delivered to the GL or, upon the GL's instructions, kept at the disposal of the GL until a new QUALICOAT (QUALIDECO) licence is granted.

7.4. Sanctions

In the event of improper use of the QUALICOAT/QUALIDECO logo or of any behaviour or action that could impair the image of the Quality Label, the following sanctions may be imposed either by the GL or by QUALICOAT in countries without a national association:

- 1. official statement
- 2. reprimand
- 3. withdrawal of the label

The party concerned shall have the right to appeal first to the GL and then to the QUALICOAT Executive Committee, whose decision shall be final.

7.5. **Amendments**

The regulations stipulated in Chapter 7 of the QUALICOAT (QUALIDECO) Specifications may be amended if and when necessary. However, the Holder shall be allowed 4 months from the date of publication in which to comply with any such amendment.

7.6. **Notices**

Any notice required to be given to or by the Holder under these regulations shall be effective if sent by correctly stamped and addressed letter.

Approved : 22.11.2024 Owner: QUALICOAT Page 60|82 Valid from : 01.01.2025 QDC Specifications Appendix QCT SPEC 2025 -MASTER VERSION with

: 01 New Logo

Version





Appendices

Approved : 22.11.2024 Owner: QUALICOAT Page 61|82

Valid from: 01.01.2025 QDC Specifications Appendix QCT SPEC 2025 -MASTER VERSION with



APPENDIX I – Example of in-house control checklists for decorators

1. Sublimation technology

	0						Process			Product						
Date	Coating applicator's		Approval for base coating		Film supplier	Product code of the film					O	ven	Before decoration		After decoration	Notes
	reference		(DP-No.)	coating	supplier		Day	Week	Thickness	Gloss	Appearance					

2. Powder-on-powder technology

	Coating		QUALICOAT	QUALICOAT		Pro	ocess		Produc	t	
Date	applicator's	Customer	approval for	approval for	Decoration designation	ion Oven			Decoration t	Notes	
	reference		base coating	top coating	uesignation	Day	Week	Thickness	Gloss	Appearance	

Approved : 22.11.2024 Valid from : 01.01.2025 Owner: QUALICOAT QDC Specifications Appendix QCT SPEC 2025 -MASTER VERSION with New Logo

Version: 01



APPENDIX II – Use of self-tested class 1 decoration lists by powder and film suppliers¹⁷

The powder and film suppliers shall test every single new class 1 decoration within an approved decoration system in their laboratories in accordance with § 3.1.2.2 or § 3.2.2.3 and shall include every satisfactory decoration in a list of self-tested decorations which shall be shown to the inspector upon request.

Objective:

To provide an overview of all decorations tested by powder and/or film suppliers.

The lists of self-tested decorations shall be accessible to:

- powder and film suppliers, who shall update them;
- **laboratories and inspectors**, who shall use them during their inspections for renewing a decorator's licence, a supplier's licence or a QUALICOAT (QUALIDECO) approval.

Structure of the self-tested decorations list:

FILM SUPPLIER	FS- LICENCE	PRODUCT CODE OF THE FILM	POWDER SUPPLIER	PS- LICENCE	APPROVAL FOR SUBLIMATION (DP-No.)	PRODUCT CODE OF THE POWDER COATING

How to fill-in the template?

- → **FILM SUPPLIER**: name of the film supplier.
- → **FS-LICENCE:** film supplier's licence number.
- → **PRODUCT CODE OF THE FILM:** supplier's code for the film used for sublimation.
- → **POWDER SUPPLIER:** name of the powder supplier.
- → **PS-LICENCE:** powder supplier's licence number
- → **APPROVAL FOR SUBLIMATION (DP-No.):** QUALICOAT powder coating P-Number.
- → **PRODUCT CODE OF THE POWDER COATING:** supplier's code for the powder coating used for sublimation (colour).

¹⁷ This Appendix applies to sublimation only.

Approved: 22.11.2024 Owner: QUALICOAT Page 63|82 Valid from: 01.01.2025 QDC Specifications Appendix QCT SPEC 2025 -MASTER VERSION



APPENDIX III – Approval of new technologies

1. Scope

Decorations on coated aluminium can be obtained using different technologies, but technologies other than sublimation technology and powder-on-powder technology may only be used if previously approved by the QUALICOAT.

It is the responsibility of QUALICOAT to develop a testing programme in order to check the quality of a new decoration product. The testing methods may be the same as for sublimation and powder-on-powder technology.

2. Description of new technology

Any company interested in having a new technology tested shall send a request to QUALICOAT giving technical explanations and providing information on laboratory test results and experience in the market.

Based on such information, QUALICOAT shall accept or reject the request, stating the reasons for its decision.

If the request is accepted, a laboratory approved by QUALICOAT for QUALIDECO testing shall be asked to perform the tests to qualify the product. Tests other than those prescribed by QUALICOAT may be included in the testing programme if necessary. Outdoor exposure, if required, shall start only if the laboratory test results meet the requirements. The period of exposure shall be defined by QUALICOAT. It is the laboratory's responsibility to prepare a final report including all results.

3. Granting an approval/licence

Based on the results obtained by the laboratory, QUALICOAT shall decide on the procedure to be followed to grant an approval (for the system tested) or a QUALICOAT (QUALIDECO) licence (for users of the system). The procedure shall also include the criteria for renewing and withdrawing an approval or licence.

Page 64|82

Approved: 22.11.2024 Owner: QUALICOAT

Valid from: 01.01.2025 QDC Specifications Appendix QCT SPEC 2025 -MASTER VERSION

Version : 01 with New Logo



APPENDIX IV – Approval of other effect decorations¹⁸

1. Procedure for granting and renewing other effect decoration approvals for film suppliers

1.1. Approval of other effect decorations (classes 1 and 2)

- a) The film supplier shall submit to a laboratory approved by QUALICOAT for QUALIDECO testing a written application identifying the decoration(s) to be tested (reference codes of both the film and the base coating). The powder supplier shall be notified of this written application.
- b) All data pertaining to the named decoration (designation), decoration reference code, QUALICOAT (QUALIDECO) approval and reference code for powder coating, and technical data sheets for the film and powder coating shall be available to allow correct application of the powder and film.
- c) A laboratory approved by QUALICOAT for QUALIDECO testing laboratory shall perform the tests prescribed in § 3 of this Appendix.
- d) An approval for every single decoration shall be granted if all the laboratory tests are satisfactory.
- e) If one or more tests are unsatisfactory, the laboratory shall inform both the film supplier and the powder supplier of the unsatisfactory results.
- f) The approval shall be confirmed if the result of the natural weathering test (Florida exposure) is satisfactory.

1.2. Certificate

A list of approved other effect decorations shall be appended to the film supplier's certificate.

1.3. Renewing an approval

Every year, two decorations selected from the list of the supplier's approved class 1 and class 2 other effect decorations shall be tested by a laboratory approved by QUALICOAT for QUALIDECO testing in accordance with § 3 of this Appendix.

- If the results of the laboratory tests on one decoration do not meet the requirements, a new sample of the decoration that failed shall be prepared in the laboratory for repeating the tests. If the results of these repeat laboratory tests are again unsatisfactory, the approval of the decoration that failed shall be withdrawn.
- If the results of the laboratory tests on both decorations do not meet the requirements, the tests shall be repeated on two new decorated samples prepared in the laboratory. If the results of these repeat laboratory tests are again unsatisfactory for one or both decorations, the approval of the decoration(s) that failed shall be withdrawn.
- If the results of the Florida test do not meet the requirements, the approval of the decoration(s) that failed shall be withdrawn.
- The decoration(s) that failed shall be recorded in a list of banned decorations appended to both the film and powder suppliers' certificates.

¹⁸ This Appendix applies to sublimation only.

Approved : 22.11.2024 Owner: QUALICOAT Page 65|82 QDC Specifications Appendix QCT SPEC 2025 -MASTER VERSION

Version : 01 with New Logo





1.4. Withdrawal of other effect decoration approvals (classes 1 and 2)

Every decoration that is not satisfactory after repetition of the laboratory tests or after the natural weathering test shall have its approval withdrawn and be published on the QUALICOAT website in a list together with the film supplier's certificate.

2. Procedure for granting and renewing other effect decoration approvals for powder suppliers

2.1. Approval of other effect decorations (classes 1 and 2)

- a) The powder supplier shall submit to a laboratory approved by QUALICOAT for QUALIDECO testing a written application identifying the decoration(s) (reference codes of both the film and the base coating). The film supplier shall be notified of this written application.
- b) All data pertaining to the powder coating reference code, QUALICOAT approval, technical data sheets for the powder coating and film, decoration name (designation) and decoration reference code shall be available to allow correct application of the powder and film.
- c) A laboratory approved by QUALICOAT for QUALIDECO testing shall perform the tests prescribed in § 3 of this Appendix.
- d) An approval for every single decoration shall be granted if all the laboratory tests are satisfactory.
- e) If one or more tests are unsatisfactory, the laboratory shall inform both the powder supplier and the film supplier of the unsatisfactory results.
- f) The approval shall be confirmed if the results of the natural weathering test are satisfactory.

2.2. Certificate

A list of approved class 1 or class 2 other effect decorations shall be published on the QUALICOAT website together with the powder supplier's certificate.

2.3. Renewing an approval

Every year, two decorations selected from the list of the supplier's approved class 1 or class 2 other effect decorations shall be tested in accordance with § 3 of this Appendix.

- If the results of the laboratory tests on one decoration do not meet the requirements, a new sample of the decoration that failed shall be prepared in the laboratory for repeating the tests. If the results of these repeat laboratory tests are again unsatisfactory, the approval of the decoration that failed shall be withdrawn.
- If the results of the laboratory tests on both decorations do not meet the requirements, the tests shall be repeated on two new decorated samples prepared in the laboratory. If the results of these repeat laboratory tests are again unsatisfactory for one or both decorations, the approval of the decoration(s) that failed shall be withdrawn.
- If the results of the Florida test do not meet the requirements, the approval of the decoration(s) that failed shall be withdrawn.
- The decoration(s) that failed shall be recorded in a list of banned decorations appended to both the film and powder suppliers' certificates.

Approved : 22.11.2024 Owner: QUALICOAT Page 66|82 Valid from : 01.01.2025 QDC Specifications Appendix QCT SPEC 2025 -MASTER VERSION

: 01 with New Logo





2.4. Withdrawal of class 1 or class 2 other effect decoration approvals

Every decoration that is not satisfactory after repetition of the laboratory tests or after the natural weathering test shall have its approval withdrawn and be published on the QUALICOAT website in a list together with the powder supplier's certificate.

3. **Tests**

a) Accelerated weathering test (ISO 16474-2)

Testing time:

CLASS 1	CLASS 2
1000 hours	2000 hours, with gloss and colour change measured every 500 hours.

After exposure, the test panels shall be rinsed with demineralised water and checked for:

Gloss variation: EN ISO 2813 (60° angle of incidence)

Colour change: ΔE CIELAB formula in accordance with ISO 7724/3, measurement including specular

reflection.

Three colour measurements shall be made on the test panels before and after the accelerated weathering test.

REQUIREMENTS:

Gloss variation:

- 50% residual gloss for category 1
- 70% residual gloss for categories 2 and 3

Colour change:

- Visual assessment with a minimum acceptable value of 4 on the grey scale
- Instrumental assessment (for information only, not decisive for the final evaluation).

b) Resistance to humid atmospheres containing sulphur dioxide

EN ISO 3231 (0.2 | SO₂ – 24 cycles)

A cross-cut incision with a width of 1 mm shall be made to cut the organic coating down to the metal.

REQUIREMENTS:

No infiltration exceeding 1 mm on both sides of the scratch, and no colour change¹⁹ or blistering in excess of 2 (S2) in accordance with ISO 4628-2.

c) Natural weathering test (for class 2 only)

Exposure in Florida in accordance with ISO 2810.

The test shall start in April. Samples shall be exposed facing 5° south for 3 years with an annual evaluation. 10 test panels per decoration shall be required (three per year for weathering and one reference panel).

REQUIREMENTS:

For the time being, the acceptable limits are the same as those stipulated for the accelerated weathering test.

Approved : 22.11.2024 Owner: QUALICOAT Page 67|82

Version : 01 with New Logo

¹⁹ If there is any colour change, the samples shall be heated at 105°C for 30 minutes and a new assessment of the colour change shall be made.



4. Rules for coding films for other effects

The purpose of this coding is to uniquely identify each sublimation film with its decoration group/category and the name of the company, for each of its variants.

It is the film supplier's responsibility to create a film code for each and every one of its films used for QUALICOAT (QUALIDECO) decorations.

The film suppliers shall include these film codes in their list of self-tested decorations, as described in § 2 of this Appendix.

If a film code is missing, the powder supplier shall contact the film supplier in order to obtain it.

The coding allows the suppliers' individual codes to be eliminated and replaced by one common coding system.

How to build the film code for other effects?

Film code structure: D1 (or D2)-XXYY-ZZZ

D1 = Decoration class 1

D2 = Decoration class 2

XX = Two capital letters identifying the group/category of decorations (ACRONYM).

YY = Two digits identifying the film supplier using the last two digits of its FS-LICENCE)licence number (FS-YYY)).

ZZZ = Three digits identifying the variant of the decoration group/category.

Example: D1-ST01-007

D1 = Decoration class 1

ST = Steel group/category

01 = Name of the supplier company identified by the last two digits in the QUALICOAT (QUALIDECO) list of licensed film suppliers

007 = 7th variant of the STEEL decoration group/category

ACRONYM	DECORATION
AR	arabesque
BS	brushed
CA	carbon
CE	concrete
FN	fantasy
GR	granite
IY	ivory
JE	jeans
MB	marble
MM	mimetic
ОХ	oxidised
PY	pyton
RK	stone
RU	rust
SP	spatula
ST	steel
TR	travertine
ZP	zinc-plated

5. Approval of self-tested other effect decorations

The powder and film suppliers shall perform the accelerated weathering test in their laboratories on every single new class 1 or class 2 other effect decoration. Provided that the results are satisfactory, these decorations shall be submitted to a laboratory approved by QUALICOAT for QUALIDECO testing that will send them to Florida for the natural weathering test.

An approval shall be granted if the results of the Florida test are satisfactory. A list of approved other effect decorations shall be appended to the supplier's certificate.

Approved: 22.11.2024 Owner: QUALICOAT Page 68|82 Valid from: 01.01.2025 QDC Specifications Appendix QCT SPEC 2025 -MASTER VERSION

Version : 01 with New Logo



APPENDIX V-1 – Overview of principles and procedures

			SUBLII	MATION				POWDER-ON-	-POWDER	
	(LICE	RATOR ENCE) pter 4	FILM SU (FS-LIC Chapter 3	ENCE)	POWDER SUPPLIER (PS-LICENCE) Chapter 3, § 3.2.		DECORATOR (LICENCE) Chapter 6		POWDER SUPPLIER (P/P APPROVAL) Chapter 5	
	CLASS 1 DECORATIONS	CLASS 2 DECORATIONS	CLASS 1 DECORATIONS	CLASS 2 DECORATIONS	CLASS 1 DECORATIONS	CLASS 2 DECORATIONS	CLASS 1 DECORATIONS	CLASS 2 DECORATIONS	CLASS 1 DECORATIONS	CLASS 2 DECORATIONS
PRINCIPLES	Shall only use decorations that have been successfully tested for this decorator by a laboratory approved by QUALICOAT for QUALIDECO testing (list appended to certificate) or are included in the suppliers' lists of self-tested decorations	Shall only use decorations approved in the framework of the FS- and PS-licences, as described in Chapter 3	Shall only use approved materials from licensed powder suppliers (DP-approvals)	Written application identifying the decoration(s) to be tested (reference codes of both the base coating and the film)	Shall only use approved materials from licensed film suppliers Ref- Introduction Chapter 3).	Written application identifying the decoration(s) to be tested (reference codes of both the base coating and the film)	Shall only use P/P combinations approved in accordance with § 5.2. (P/P approval). The curing conditions of the base and top coatings shall be defined by the powder supplier, and appropriate technical data sheets shall be available in the decoration's plant. Base and top coatings shall be applied at the same production site	Class 2 decorations clearly identified by specific base and top coating codes shall be approved as class 2 if all the results of the tests prescribed in § 6.2.2 are satisfactory.	The base and top coatings shall be produced by the same manufacturer and be approved by QUALICOAT as class 1 or class 2 powder coatings with the same P-Number or with different P-Numbers. A P/P approval shall be granted according to	Shall apply only to specific combinations of base and top coating codes.
	Introduction. Chapter 4.	Introduction. Chapter 4	Introduction Chapter 3).	<u>§ 3.1.3</u>			Ref. Introduction Chapter 6	Ref. § 6.2.4	Ref. § 5.2.	Ref. § 5.2.

Approved: 22.11.2024 Owner: QUALICOAT Page 69|82

Valid from : 01.01.2025 QDC Specifications Appendix QCT SPEC 2025 -MASTER VERSION with New Logo

Version : 01



			SUBLI	MATION		POWDER-ON-POWDER				
	(LIC	RATOR ENCE) pter 4	FILM SUPPLIER (FS-LICENCE) Chapter 3, § 3.1.		POWDER SUPPLIER (PS-LICENCE) Chapter 3, § 3.2.		DECORATOR (LICENCE) <u>Chapter 6</u>		POWDER SUPPLIER (P/P APPROVAL) Chapter 5	
	CLASS 1 DECORATIONS	CLASS 2 DECORATIONS	CLASS 1 DECORATIONS	CLASS 2 DECORATIONS	CLASS 1 DECORATIONS	CLASS 2 DECORATIONS	CLASS 1 DECORATIONS	CLASS 2 DECORATIONS	CLASS 1 DECORATIONS	CLASS 2 DECORATIONS
LIST OF QDC TESTED DECORATIONS	YES	YES	YES	YES	YES	YES	YES	YES	YES	YES
LISTS OF SELF-TESTED DECOS			YES		YES					
BANNING OF DECORATIONS	After unsatisfactory repetition of laboratory tests.	After unsatisfactory repetition of laboratory tests or unsatisfactory result in the natural weathering test.	The decoration(s) that fail(s) shall be removed from the supplier's list of self-tested decorations and be recorded in a list of banned decorations appended to the film supplier's certificate. § 3.1.3	Approval withdrawn after two consecutive unsatisfactory laboratory test results or unsatisfactory result in the natural weathering test. § 3.1.7	The decoration(s) that fail(s) shall be removed from the supplier's list of self-tested decorations and be recorded in a list of banned decorations appended to the powder supplier's certificate. § 3.2.3	Approval withdrawn after two consecutive unsatisfactory laboratory test results or unsatisfactory result in the natural weathering test. § 3.2.7	After unsatisfactory repetition of laboratory tests.	After unsatisfactory repetition of laboratory tests or unsatisfactory Florida test results.	After unsatisfactory repetition of laboratory tests.	After unsatisfactory repetition of laboratory tests or unsatisfactory Florida test results.
LIST OF BANNED DECOS	YES § 4.4.	YES § 4.4.	YES § 3.1.3	YES § 3.1.7	YES § 3.2.3	YES § 3.2.7	YES § 6.3.3	YES § 6.3.3	YES § 5.4.	YES § 5.4.

Approved : 22.11.2024

Owner: QUALICOAT

Valid from : 01.01.2025 Version : 01 QDC Specifications Appendix QCT SPEC 2025 -MASTER VERSION with New Logo



			SUBLIN	MATION		POWDER-ON-	-POWDER			
	(LICE	RATOR ENCE) oter 4	FILM SU (FS-LICE <u>Chapter 3</u>	NCE) (PS		SUPPLIER ENCE) 3, § 3.2.	DECORATOR (LICENCE) Chapter 6		(P/P AP	SUPPLIER PROVAL) oter 5
	CLASS 1 DECORATIONS	CLASS 2 DECORATIONS	CLASS 1 DECORATIONS	CLASS 2 DECORATIONS	CLASS 1 DECORATIONS	CLASS 2 DECORATIONS	CLASS 1 DECORATIONS	CLASS 2 DECORATIONS	CLASS 1 DECORATIONS	CLASS 2 DECORATIONS
WITHDRAWAL OF DECORATION SYSTEMS (sublimation)			If one or more basic decorations fail after the Florida test. As soon as four decorations are banned. If the DP approval related to the decoration system is cancelled.		If one or more basic decorations fail after the Florida test. As soon as four decorations are banned.					
WITHDRAWAL OF P/P APPROVALS										After two consecutive unsatisfactory laboratory test results or an unsatisfactory result in the natural weathering test. § 5.5. of one or more P-No.

Approved: 22.11.2024 Owner: QUALICOAT Page 71|82

Valid from: 01.01.2025 QDC Specifications Appendix QCT SPEC 2025 -MASTER VERSION with New Logo





			SUBLIN	MATION				POWDER-ON-	-POWDER	
	(LICE	RATOR ENCE) oter 4	FILM SUI (FS-LICE Chapter 3	ENCE) (PS-LICENCE)		ENCE)	DECORATOR (LICENCE) Chapter 6		POWDER SUPPLIER (P/P APPROVAL) Chapter 5	
	CLASS 1 DECORATIONS	CLASS 2 DECORATIONS	CLASS 1 DECORATIONS	CLASS 2 DECORATIONS	CLASS 1 DECORATIONS	CLASS 2 DECORATIONS	CLASS 1 DECORATIONS	CLASS 2 DECORATIONS	CLASS 1 DECORATIONS	CLASS 2 DECORATIONS
WITHDRAWAL OF A LICENCE	After two consecutive unsatisfactory inspections and as soon as four decorations (class 1 and/or class 2) have been banned.	After two consecutive unsatisfactory inspections and as soon as four decorations (class 1 and class 2) have been banned § 4.5.	After two consecutive unsatisfactory inspections. If the film supplier's licence covers only one decoration system which has to be withdrawn in accordance with § 3.1.8.		After two consecutive unsatisfactory inspections If the powder supplier's licence covers only one decoration system which has to be withdrawn in accordance with § 3.2.8		After two consecutive unsatisfactory inspections and as soon as four decorations (class 1 and/or class 2) have been banned.	After two consecutive unsatisfactory inspections and as soon as four decorations (class 1 and/or class 2) have been banned.		

Owner: QUALICOAT Approved : 22.11.2024 Page 72|82

QDC Specifications Appendix QCT SPEC 2025 -MASTER VERSION with New Logo Valid from : 01.01.2025



APPENDIX V-2 – Overview of sampling and tests

			SUBLIM	IATION				POWDER-	ON-POWDER	
		OR (LICENCE)	FILM SUPPLI Chapter		POWDER SUPPLIER (LICENCE) Chapter 3, § 3.2.			OR (LICENCE) apter 6	POWDER SUPPLIER (P/P APPROVAL) Chapter 5	
	CLASS 1	CLASS 2	CLASS 1	CLASS 2	CLASS 1	CLASS 2 S	CLASS 1	CLASS 2	CLASS 1	CLASS 2
SAMPLING (GRANTS)	Samples of two decorations taken from production and selected by the inspector from the suppliers' lists of self-tested decorations.	Samples of two decorations taken from production and selected by the inspector from the suppliers' lists of class 2 decorations.	Four basic decorations: • WALNUT and OAK applied on a brown base • PINE and OAK applied on a beige base.	Single decorations. § 3.1.2.3	Four basic decorations: • WALNUT and OAK applied on a brown base • PINE and OAK applied on a beige base.	Single decorations clearly identified by the powder supplier. § 3.2.2.4	Samples of two decorations taken from production and selected by the inspector from the suppliers' lists of selftested decorations.	Samples of two decorations taken by the inspector from production. § 6.2.2	WALNUT decoration with RAL 8011 (base coat) and RAL 8017 (top coat). PINE decoration, with RAL 8001 (base coat) and RAL 8014 (top coat). § 5.2.	WALNUT decoration with RAL 8011 (base coat) and RAL 8017 (top coat). PINE decoration, with RAL 8001 (base coat) and RAL 8014 (top coat). § 5.2.
SAMPLING (RENEWALS)	Samples of two decorations taken from production and selected by the inspector from the suppliers' lists of self-tested decorations or from the decorator's list of approved decorations. § 4.3.1	Samples of two decorations selected from the list of approved decorations (just one if only one class 2 decoration is approved).	Two different decorations selected by the QUALIDECO laboratories from the list of self-tested decorations to check every decoration system approved.	Two decorations selected from the list of the film supplier's approved class 2 decorations (just one if only one class 2 decoration is approved). § 3.1.3	Two different decorations selected by the QUALIDECO laboratories from the list of self-tested decorations to check every decoration system approved.	Two decorations selected from the list of the powder supplier's approved class 2 decorations (just one if only one class 2 decoration is approved). § 3.2.3	Samples of two decorations taken from production and selected by the inspector from the list of QUALIDECO approved decorations.	Samples of two decorations taken from production and selected by the inspector from the list of QUALIDECO approved decorations (just one if only one class 2 decoration is approved).	Two decorations chosen by QUALICOAT/QUALID ECO.	Two decorations chosen by QUALICOAT/QUALI DECO

Approved : 22.11.2024

Valid from: 01.01.2025

Version: 01

Owner: QUALICOAT QDC Specifications Appendix QCT SPEC 2025 -MASTER VERSION with New Logo



	•		SUBLIM	ATION			POWDER-ON-POWDER					
		OR (LICENCE)	FILM SUPPLIER (LICENCE) Chapter 3, § 3.1.		POWDER SUPPLIER (LICENCE) Chapter 3, § 3.2.			OR (LICENCE)	POWDER S (P/P APP Chap	ROVAL)		
	CLASS 1	CLASS 2	CLASS 1	CLASS 2	CLASS 1	CLASS 2 S	CLASS 1	CLASS 2	CLASS 1	CLASS 2		
GLOSS EN ISO 2813	§ 2.1.	<u>§ 2.1.</u>	<u>§ 2.1.</u>	<u>§ 2.1.</u>	<u>§ 2.1.</u>	<u>§ 2.1.</u>	§ 2.1.	<u>§ 2.1.</u>	§ 2.1.	<u>§ 2.1.</u>		
COATING THICKNESS EN ISO 2360	<u>§ 2.2.</u>	<u>§ 2.2.</u>	<u>§ 2.2.</u>	<u>§ 2.2.</u>	<u>§ 2.2.</u>	<u>§ 2.2.</u>	<u>§ 2.2.</u>	<u>§ 2.2.</u>	<u>§ 2.2.</u>	<u>§ 2.2.</u>		
RESISTANCE. TO HUMID.ATM.	§ 2.3.	<u>§ 2.3.</u>	<u>§ 2.3.</u>	<u>§ 2.3.</u>	<u>§ 2.3.</u>	<u>§ 2.3.</u>	<u>§ 2.3.</u>	<u>§ 2.3.</u>	<u>§ 2.3.</u>	<u>§ 2.3.</u>		
INTER- COATING ADH. ESION							<u>§ 2.6.</u>	<u>§ 2.6.</u>	§ 2.6.	<u>§ 2.6.</u>		
ACCELERATED WEATHERING Testing time	1000 hours § 2.4.	2000 hours § 2.4.	1000 hours § 2.4.	2000 hours § 2.4.	1000 hours § 2.4.	2000 hours § 2.4.	1000 hours § 2.4.	2000 hours § 2.4.	1000 hours § 2.4.	2000 hours § 2.4.		

Approved: 22.11.2024 Owner: QUALICOAT Page 74|82

Valid from : 01.01.2025 QDC Specifications Appendix QCT SPEC 2025 -MASTER VERSION with New Logo

Version : 01



			SUBLIM	ATION				POWDER-	ON-POWDER	
		OR (LICENCE)	FILM SUPPLIER (LICENCE) Chapter 3, § 3.1.		POWDER SUPPLIER (LICENCE) Chapter 3, § 3.2.			OR (LICENCE) apter 6	POWDER (P/P APF <u>Chap</u>	PROVAL)
	CLASS 1	CLASS 2	CLASS 1	CLASS 2	CLASS 1	CLASS 2 S	CLASS 1	CLASS 2	CLASS 1	CLASS 2
Gloss & Colour change meas.	After 1000 hours § 2.4.	Every 500 hours § 2.4.	After 1000 hours § 2.4.	Every 500 hours § 2.4.	After 1000 hours § 2.4.	Every 500 hours § 2.4.	After 1000 hours § 2.4.	Every 500 hours § 2.4.	After 1000 hours § 2.4.	Every 500 hours § 2.4.
Gloss requirements	After 1000 hours 50% residual gloss for all categories.	After 2000 hours - 50% residual gloss for category 1 - 70% residual gloss for categories 2 and 3.	After 1000 hours 50% residual gloss for all categories.	After 2000 hours - 50% residual gloss for category 1 - 70% residual gloss for categories 2 and 3.	After 1000 hours 50% residual gloss for all categories.	After 2000 hours - 50% residual gloss for category 1 - 70% residual gloss for categories 2 and 3.	After 1000 hours 50% residual gloss for all categories.	After 2000 hours - 50% residual gloss for category 1 - 70% residual gloss for categories 2 and 3.	After 1000 hours 50% residual gloss for all categories.	After 2000 hours - 50% residual gloss for category 1 - 70% residual gloss for categories 2 and 3.
Colour requirements	Visual assessment with min. value of 4 on the grey scale Instrumental measurement (for info only). § 2.4.	Visual assessment with min. value of 4 on the grey scale Instrumental measurement (for info only). § 2.4.	Visual assessment with min. value of 4 on the grey scale Instrumental measurement (for info only). § 2.4.	Visual assessment with min. value of 4 on the grey scale Instrumental measurement (for info only). § 2.4.	Visual assessment with min. value of 4 on the grey scale Instrumental measurement (for info only). § 2.4.	Visual assessment with min. value of 4 on the grey scale Instrumental measurement (for info only). § 2.4.	Visual assessment with min. value of 4 on the grey scale Instrumental measurement (for info only). § 2.4.	Visual assessment with min. value of 4 on the grey scale Instrumental measurement (for info only). § 2.4.	Visual assessment with min. value of 4 on the grey scale Instrumental measurement (for info only). § 2.4.	Visual assessment with min. value of 4 on the grey scale Instrumental measurement (for info only). § 2.4.

Approved : 22.11.2024

Valid from : 01.01.2025

Version: 01

Owner: QUALICOAT

Page 75|82



				SUBLIN	IATION			POWDER-ON-POWDER					
			OR (LICENCE)		ER (LICENCE) 3, § 3.1.	POWDER SUPPLIER (LICENCE) Chapter 3, § 3.2.			OR (LICENCE) apter 6	POWDER (P/P APP Chap	PROVAL)		
		CLASS 1	CLASS 2	CLASS 1	CLASS 2	CLASS 1	CLASS 2 S	CLASS 1	CLASS 2	CLASS 1	CLASS 2		
	Testing time		3 years <u>§ 2.5.</u>	1 year § 2.5.	3 years § 2.5.	1 year § 2.5.	3 years <u>§ 2.5.</u>		3 years <u>§ 2.5.</u>	1 year <u>§ 2.5.</u>	3 years <u>§ 2.5.</u>		
NATURAL WEATHERING TEST	Gloss requirements		After 1 year: ► at least 75% After 2 years: ► at least 60% After 3 years ► at least 50%. § 2.5.	After 1 year 50% residual gloss for all categories.	After 1 year: ➤ at least 75% After 2 years: ➤ at least 60% After 3 years ➤ at least 50%. § 2.5.	After 1 year 50% residual gloss for all categories.	After 1 year: ➤ at least 75% After 2 years: ➤ at least 60% After 3 years ➤ at least 50%. § 2.5		After 1 year: ► at least 75% After 2 years: ► at least 60% After 3 years ► at least 50%. § 2.5	After 1 year 50% residual gloss for all categories.	After 1 year: ► at least 75% After 2 years: ► at least 60% After 3 years ► at least 50%. § 2.5		
NATU	Colour requirements		• Visual assessment with a min. acceptable value of 4 on the grey scale.	Visual assessment with a min. acceptable value of 4 on the grey scale.	Visual assessment with a min. acceptable value of 4 on the grey scale.	Visual assessment with a min. acceptable value of 4 on the grey scale.	Visual assessment with a min. acceptable value of 4 on the grey scale.		Visual assess- ment with a min. acceptable value of 4 on the grey	Visual assessment with a min. acceptable value of 4 on the grey scale.	Visual assessment with a min. acceptable value of 4 on the grey scale.		

Approved : 22.11.2024 Valid from : 01.01.2025

Version: 01

Owner: QUALICOAT

QDC Specifications Appendix QCT SPEC 2025 -MASTER VERSION with New Logo



APPENDIX VI – Approval of organic coatings for sublimation (DP-No.)

1. **Basic principles**

Organic coating materials have a reference identifying a specific chemical formulation. Every organic coating material can have a variety of gloss categories (matt, satin or gloss) and appearances.

Approvals are granted for each powder coating material, gloss level category and appearance.

Approvals are requested by the powder suppliers themselves. If the powder supplier hasn't been granted yet a licence, an inspection of the plant shall be carried out to check that its in-house control meets the requirements specified in § 3.2.1.2.

An approval is granted for one single production site. If an approval holder changes their source, they shall advise the General Licensee and/or QUALICOAT and have the new organic coating materials approved.

Any modification of the chemical composition of the binder (the resins and/or hardening agents) is tantamount to a new product and absolutely requires a new approval. Furthermore, if the physical appearance of the final coating is modified, a new specific approval shall be required²⁰.

After an approval of organic coating has been granted, the powder manufacturer shall apply for a decoration system within one month. If this is not the case, the approval of the organic coating will be cancelled after three months.

2. **Granting of an approval**

2.1. Technical data sheet

The powder manufacturer shall send coating materials and reference coated samples (for colour visual information) to a laboratory approved for QUALIDECO testing (hereafter called "laboratory responsible for testing" or "laboratory"), together with the relevant technical data sheet and MSDS.

The data sheet shall include at least the following information:

- Product description including reference powder code
- Colour shade, gloss category and appearance
- Curing conditions including a curing window with a minimum of 2 temperatures and minimum and maximum time for each temperature.

E.g.: - 12 min. to 30 min at 180°C

- 7 min. to 20 min at 190°C
- 5 min. to 15 min at 200°C
- Shelf life and maximum storage temperature (XX months <YY°C)

²⁰ See Section 5 - Compulsory declaration of changes in formulation for organic coating materials

Approved : 22.11.2024 Owner: QUALICOAT Page 77|82 Valid from : 01.01.2025 QDC Specifications Appendix QCT SPEC 2025 -MASTER VERSION with

Version : 01



Appendix to the QUALICOAT Specifications (25th Edition) MASTER VERSION – V01

2.2. Basic colours

Laboratory tests shall be carried out as prescribed in the QUALICOAT Specifications (§ 4.1.3), on the following colours:

- BEIGE with a specific reference powder code provided by the powder supplier
- BROWN with a specific reference powder code provided by the powder supplier

For accelerated weathering and natural weathering tests, following ΔE limits shall apply for class 1, 1.5 and 2:

Colour	ΔΕ
Beige	3
Brown	3

The measurements shall be made according to QUALICOAT Specifications for accelerated weathering test and Natural weathering test.

2.3. Sampling and testing

The laboratory responsible for testing shall prepare the test samples using approved non-chromate chemical pre-treatment and selecting always the minimum curing time and temperature specified by the manufacturer.

After checking the colour and gloss, the laboratory shall perform laboratory tests on the coated samples as specified in the QUALICOAT Specifications.

For the natural weathering test, the panels shall be sent before 1st March of the year in which the exposure is starting to the laboratory responsible for the coordination of the Florida test.

2.4. Assessment of test results

The laboratory submits the test report to the General Licensee or to QUALICOAT in countries where there is no General Licensee.

The laboratory test report is assessed by the General Licensee. Under the supervision of QUALICOAT, the General Licensee decides whether to grant an approval.

- If the results of any laboratory tests do not meet the requirements for one basic colour, the manufacturer of the organic coating material tested will be informed that no DP-approval can be granted for the time being, stating the details and reasons.
- If the results of all the laboratory tests meet the requirements for the basic colours a DP-approval will be granted, and the powder supplier shall have the powder coating tested with a film.
- The DP-approval shall be confirmed if the results of the natural weathering test in Florida are satisfactory for both basic colours. Otherwise, the DP-approval will be withdrawn.

2.5. Numbering of approvals

After an approval has been granted to an organic coating for sublimation, it shall be allocated an identification number as follows: **DP-XXXX** (XXXX being a progressive number given to a single specific approval).

Approved: 22.11.2024 Owner: QUALICOAT Page 78|82

Valid from: 01.01.2025 QDC Specifications Appendix QCT SPEC 2025 -MASTER VERSION with



Appendix to the QUALICOAT Specifications (25th Edition) MASTER VERSION - V01

3. **Renewal of DP-approvals**

After an approval has been granted, laboratory tests and natural weathering test shall be performed annually on two colours with a specific reference powder code provided by the powder supplier.

The ΔE requirements are the same as prescribed in §2.2 of this appendix for class 1, 1.5 and 2.

3.1. Sampling and testing

The manufacturer shall send organic coating materials and coated panels to the laboratory in charge from 1 January and not later than 31 May of the current year, together with the relevant technical data sheet and MSDS

The colours to be sent for renewal shall be different from those of the previously granted approval (one shade for every basic colour beige and brown) and codified with a specific reference powder code provided by the powder supplier.

The laboratory in charge shall apply the coating material and perform the same tests as those prescribed for granting.

For the natural weathering test, the panels shall be sent before 1st March of the year in which the exposure is starting to the laboratory responsible for the coordination of the Florida test.

3.2. Assessment of laboratory test results

The laboratory submits the test report to the General Licensee or to QUALICOAT in countries where there is no General Licensee.

The laboratory test reports are assessed by the General Licensee. Under the supervision of QUALICOAT, the General Licensee decides whether to renew an approval.

- If the results of the laboratory tests meet the requirements for the colours sent for renewal the approval will be renewed.
- If the results of any of the laboratory test(s) do not meet the requirements for a colour, all the tests on this colour shall be repeated within one month, using new samples.
- If the results of this second series of tests are again unsatisfactory, the colour with a specific reference powder code shall be banned.

3.3. Assessment of the Florida test results

- If the results of the natural weathering test in Florida are satisfactory, the approval shall be renewed.
- If the results of the natural weathering test in Florida are unsatisfactory for one colour, the colour with a specific reference powder code shall be banned.

If a powder manufacturer has failed for any reason to submit the required colours to the laboratory on time and if no samples were sent to Florida as a result, two colours with specific reference powder code, tested in previous years, shall be banned. Approval shall be cancelled, if the powder manufacturer has failed to submit the required colours for the first renewal after approval is granted.

Approved : 22.11.2024 Owner: QUALICOAT Page 79|82

Valid from : 01.01.2025 QDC Specifications Appendix QCT SPEC 2025 -MASTER VERSION with New Logo

: 01 Version



Appendix to the QUALICOAT Specifications (25th Edition) MASTER VERSION - V01

3.4. Procedure regarding banned colours

The manufacturers shall have banned colours tested again as soon as possible after having received notification.

Colours with unsatisfactory results that are undergoing re-testing shall be considered as suspended.

A list of all colours (currently) banned including suspended colours shall be published.

Withdrawal of an approval 4.

All classes

A DP-approval shall be withdrawn if the results of a basic colour are unsatisfactory after the natural weathering test or as soon as three colours with different reference powder codes are banned. In applying this rule suspended colours will not be considered.

Compulsory declaration of changes in formulation for organic coating materials 5.

Any modification of the chemical composition of the binder (the resins and/or hardening agents) is tantamount to a new product and absolutely requires a new approval. Furthermore, if the physical appearance of the final coating is modified, a new specific approval shall be required.

Organic coating materials essentially consist of 4 kinds of components:

- binder
- pigments
- extenders
- additives

These are the organic coating material's components that determine the organic coating's characteristics.

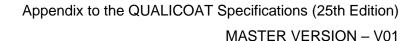
5.1. Binder

The binder consists of resin(s) + hardening agent together; it imparts the principal characteristics to the organic coating material (reactivity, application properties, mechanical properties etc.). The main types of resins used in Europe are:

- saturated carboxylated polyester
- saturated hydroxylated polyester
- ероху
- acrylic

These different types of resins can be used with several different kinds of hardeners.

It is quite obvious that variations in the chemical composition of the different resins or changes in the chemical molecular structure of the hardening agent can bring about modifications in the properties or characteristics of the organic coating and require a new approval.





5.2. Pigments

Pigments can be organic, inorganic or metallic; they impart colour, appearance and opacity to the organic coating.

5.3. Extenders

Extenders improve the rheological or chemical properties of the organic coating.

5.4. Additives

These are substances added to the organic coating material in small quantities to improve certain characteristics of the organic coating (vapour relief, gloss etc.).

These other components (pigments, extenders or additives) of organic coating material can also have some influence on the film properties and characteristics controlled within the quality label. Nevertheless, as these constituents can be numerous and varied, it is up to the organic coating manufacturers to control their formulations so that they comply with the quality label.

5.5. Appearance of the final organic coating


Like all other coatings, organic coating materials – after curing – can give the final organic coating different appearances, for example a smooth appearance or a structured appearance.

A structured appearance cannot be treated like a smooth appearance. Even if the change in formulation is based on special additives, an organic coating imparting an uneven appearance, which does not involve colour gloss or metallic effect, needs a special approval in a different category from the approvals granted for smooth organic coatings.

Definition criteria for structured finishes

These finishes can be split into the following three types. An approval is necessary for each type.

a) Leathered or orange-peel appearance (waves)



b) Textured or sandpaper appearance (sharp edges)



Approved : 22.11.2024

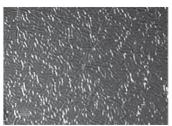
Valid from : 01.01.2025 Version : 01 Owner: QUALICOAT

QDC Specifications Appendix QCT SPEC 2025 -MASTER VERSION with

New Logo



c) Wrinkled or vein appearance (heterogeneous)



6. Powder supplier's right of appeal

The powder supplier shall receive a copy of each test and inspection report. If the results do not meet the requirements, full details and reasons shall be given.

The powder supplier shall be entitled to appeal to the General Licensee, or to QUALICOAT in countries where there is no General Licensee, within 10 working days after receiving notification of the Florida test results from the GL or from QUALICOAT in countries where there is no General Licensee.

Owner: QUALICOAT Page 82|82 Approved : 22.11.2024

Valid from : 01.01.2025 QDC Specifications Appendix QCT SPEC 2025 -MASTER VERSION with New Logo

Version : 01